

BNY Mellon Markets Europe Limited

Pillar 3 Disclosure

December 31, 2018

| | Executive summary | |
|------|---|----|
| 1 | Article 431 CRR - Scope of disclosure requirements | 6 |
| 1.1 | Disclosure policy | 6 |
| 1.2 | The Basel III framework | 7 |
| 1.3 | Purpose of Pillar 3 | 8 |
| 1.4 | Article 432 CRR - Non-material, proprietary or confidential information | 8 |
| 1.5 | Article 433/434 CRR - Frequency and means of disclosure | 9 |
| 1.6 | Board approval | 9 |
| 1.7 | Key 2018 and subsequent events | 9 |
| 1.8 | Key metrics | 9 |
| 1.9 | Article 436 CRR - Scope of application | 10 |
| 1.10 | Core business lines | 11 |
| | Capital | |
| 2 | Article 437 CRR - Own funds | 12 |
| 3 | Article 438 CRR - Capital requirements | 20 |
| 3.1 | Calculating capital requirements | 21 |
| | Risk | |
| 4 | Article 435 CRR - Risk management objectives and policies | 22 |
| 4.1 | Board of Directors | 23 |
| 4.2 | Risk governance | 23 |
| 4.3 | Risk management framework | 25 |
| 4.4 | Risk appetite | 26 |
| 4.5 | Risk register | 27 |
| 4.6 | Risk culture | 27 |
| 4.7 | Stress testing | 27 |
| 4.8 | Internal capital adequacy assessment process ('ICAAP') | 28 |
| 5 | Article 442 CRR - Credit risk adjustments | 29 |
| 5.1 | Definition and identification | 29 |
| 5.2 | Analysis of credit risk | 30 |
| 5.3 | Analysis of past due and impaired exposures | 31 |
| 6 | Article 453 CRR - Credit risk mitigation | 33 |



| 6.1 | Netting | 33 |
|------|--|----|
| 6.2 | Collateral valuation and management | 33 |
| 6.3 | Wrong-way risk | 33 |
| 6.4 | Credit concentration risk | 33 |
| 7 | Article 444 CRR - External credit rating assessment institutions | 35 |
| 8 | Article 439 CRR - Exposure to counterparty credit risk | 37 |
| 8.1 | Credit valuation adjustment | 37 |
| 9 | Article 443 CRR - Asset encumbrance | 38 |
| 10 | Article 446 CRR - Operational risk | 40 |
| 10.1 | Operational risk management framework | 40 |
| 10.2 | Capital resource requirement | 41 |
| 11 | Article 445 CRR - Exposure to market risk | 42 |
| 12 | Article 448 CRR - Interest rate risk in the banking book | 43 |
| 13 | Article 449 CRR - Securitisation risk | 43 |
| 14 | Article 451 CRR - Leverage | 44 |
| | Human resources | |
| 15 | Article 450 CRR - Remuneration policy | 47 |
| 15.1 | Governance | 47 |
| 15.2 | Aligning pay with performance | 48 |
| 15.3 | Fixed remuneration | 48 |
| 15.4 | Ratio between fixed and variable pay | 49 |
| 15.5 | Variable compensation funding and risk adjustment | 49 |
| 15.6 | Deferral policy and vesting criteria | 49 |
| 15.7 | Variable remuneration of control function staff | 50 |
| 15.8 | Quantitative disclosures | 50 |



Index of tables 9 Table 1: KM1 - Key metrics Table 2: CC2 - Reconciliation of regulatory capital 13 Table 3: EU LI1 - Differences between accounting and regulatory scopes of consolidation and the 15 mapping of financial statement categories with regulatory risk categories Table 4: EU LI2 - Main sources of differences between regulatory exposure amounts and carrying values in financial statements 16 Table 5: CC1 - Composition of regulatory capital 16 Table 6: TLAC1 - Transitional own funds 17 Table 7: CCA - Main features of regulatory capital instruments 18 Table 8: EU OV1 - Overview of RWAs 21 Table 9: EU CRB-B - Total and average net amount of exposures 30 Table 10: EU CRB-C - Geographical breakdown of exposures 30 Table 11: EU CRB-D - Concentration of exposures by counterparty types Table 12: EU CRB-E - Maturity of exposures Table 13: EU CR1-A - Credit quality of exposures by exposure class and instrument..... 31 Table 14: EU CR1-B - Credit quality of exposures by industry 32 Table 15: EU CR1-C - Credit quality of exposures by geography 32 Table 16: EU CR3 - Credit risk mitigation techniques - overview 33 Table 17: Mapping of ECAIs credit assessments to credit quality steps Table 18: Credit quality steps and risk-weights 35 Table 19: EU CR4 - Credit risk exposure and credit risk mitigation ('CRM') effects Table 20: EU CR5 - Credit risk exposure by risk weight post CCF and CRM Table 21: AE-A - Encumbered assets 38 Table 22: AE-B - Collateral 38 Table 23: AE-C - Sources of encumbrance 39 Table 24: EU MR1 - Market risk 42 Table 25: LR1 - Leverage ratio summary 44 Table 26: LR2 - Leverage ratio common disclosure 45 Table 27: LR3 - Composition of on-balance sheet exposures 46

Any discrepancies between the totals and sums of components within the tables and graphs within this report are as a result of roundings.



| | Appendices | |
|--------------------------------|------------|----|
| Appendix 1 - Other risks | | 51 |
| Liquidity risk | | 51 |
| Strategic risk | | 51 |
| Appendix 2 - Glossary of terms | | 52 |
| Appendix 3 - CRD IV reference | | 56 |



Executive summary





1 Article 431 CRR - Scope of disclosure requirements

1.1 Disclosure policy

This document comprises the BNY Mellon Markets Europe Limited ('BNY Mellon MEL' or the Company) Pillar 3 disclosures on capital and risk management at 31 December 2018. These Pillar 3 disclosures are published in accordance with the requirements of the Capital Requirements Regulation ('CRR') and the Capital Requirements Directive ('CRD'), referred to together as CRD IV, which came into effect on 1 January 2014. CRD IV has the effect of implementing the international Basel III reforms of the Basel Committee on Banking Supervision within the European Union. The Pillar 3 disclosure requirements are contained in Part Eight of the CRR, in particular articles 431 to 455.

Pillar 3 disclosures are required for a consolidated group and for those parts of the group covered by CRD IV. When assessing the appropriateness of these disclosures in the application of Article 431(3) of the CRR, BNY Mellon MEL has ensured adherence to the following principles of:



Clarity

Consistency over time

Meaningfulness

Comparability across institutions



Executive summary Pillar 3 disclosure 2018 · 6

The Basel Committee on Banking Supervision ('BCBS') requires these disclosures to be published at the highest level of consolidation. BNY Mellon MEL has adopted this approach as it has no subsidiaries to consolidate.

Information in this report has been prepared solely to meet Pillar 3 disclosure requirements of the entity noted, and to provide certain specified information about capital, risk and details about the management of those risks, and for no other purpose. These disclosures do not constitute any form of financial statement of the business nor do they constitute any form of contemporary or forward looking record or opinion about the business.

Unless indicated otherwise, information contained within this document has not been subject to external audit.

The following risk metrics present BNY Mellon MEL's key risk components as at 31 December 2018. Please see section 1.8 for the full comprehensive list of capital ratios.

| Tier 1 capital ratio | 297. | 2% |
|----------------------|------|----|
| | | |

| Total cavital vatio | 297.2% | |
|---------------------|---------|---|
| Total capital ratio | Z31.Z/0 |) |

Basel III leverage ratio

(This ratio is for information only. BNY Mellon MEL is not subject to a binding leverage requirement)

CET1 ratio = CET1 capital / Pillar 1 RWAs
Tier 1 ratio = Tier 1 capital / Pillar 1 RWAs
Total capital ratio = Total capital / Pillar 1 RWAs

Basel III leverage ratio = Capital measure / Exposure measure

1.2 The Basel III framework

Basel III is the international banking accord intended to strengthen the measurement and monitoring of financial institutions' capital. The Basel III framework was implemented in the European Union through the Capital Requirements Directive ('CRD') and establishes a more risk-sensitive approach to capital management. It is comprised of three pillars:



Pillar 1 - Minimum capital requirement:

Establishes rules for the calculation of minimum capital for credit risk, counterparty credit risk, market risk, operational risk and capital resources requirements

Pillar 2 - Supervisory review process:

Requires firms and supervisors to undertake an internal capital adequacy assessment process to determine whether the financial institution needs to hold additional capital against risks not adequately covered in Pillar 1 and to take action accordingly

Pillar 3 - Market discipline:

Complements the other two pillars and effects market discipline through public disclosure showing an institution's risk management policies, approach to capital management, capital resources and an analysis of its credit risk exposures

Wherever possible and relevant, the Board will ensure consistency between Pillar 3 disclosures, Pillar 1 reporting and Pillar 2 ICAAP content.

1.3 Purpose of Pillar 3

Pillar 3 requires the external publication of exposures and associated risk-weighted assets and the approach to calculating capital requirements for the following risk and exposure types:



Credit risk

Counterparty credit risk

Asset encumbrance

Operational risk

Market risk

Interest rate risk

Securitisation risk

Leverage

These Pillar 3 disclosures focus only on those risk and exposure types relevant to BNY Mellon MEL.

BNY Mellon MEL includes both quantitative and qualitative disclosures to show the relevant information and describe its approach to capital management, its capital resources and an analysis of its credit risk exposures. The disclosures also include, where appropriate, an analysis of the more significant movements to provide greater insight into its approach to risk management.

1.4 Article 432 CRR - Non-material, proprietary or confidential information

In accordance with CRD IV, the Board may omit one or more disclosures if the information provided is not regarded as material. The criterion for materiality used in these disclosures is that the Board will regard any information where omission or misstatement could change or influence the assessment or decision of a user relying on that information for the purpose of making economic decisions.

Furthermore, the Board may omit one or more disclosures if the information provided is regarded as proprietary or confidential. Information is regarded as proprietary if disclosing it publicly would undermine the competitive position of a company. It may include information on products or systems which, if shared with competitors, would render an institution's investment therein less valuable. In such circumstance, the Board will state in its disclosures the fact that specific items of information are not disclosed and the reason for non-disclosure. In addition it will publish more general information about the subject matter of the disclosure requirement except where this is classified as confidential.

BNY Mellon MEL undertakes no obligation to revise or to update any forward-looking or other statement contained within this report regardless of whether or not those statements are affected as a result of new information or future events.



Executive summary Pillar 3 disclosure 2018 · 8

1.5 Article 433/434 CRR - Frequency and means of disclosure

Disclosure will be made annually based on calendar year-end and will be published in conjunction with the preparation of the Annual Report and Financial Statements. BNY Mellon MEL will reassess the need to publish some or all of the disclosures more frequently than annually in light of any significant change to the relevant characteristics of its business, including disclosure about capital resources and adequacy, and information about risk exposure and other items prone to rapid change.

This will be reassessed periodically and updated in light of market developments associated with Pillar 3.

Disclosures are published on The Bank of New York Mellon Corporation group website which can be accessed using the link below:

BNY Mellon Investor Relations - Pillar 3

1.6 **Board approval**

These disclosures were approved for publication by the Board on 24 June 2019. The Board approved the adequacy of BNY Mellon MEL's risk management arrangements, providing assurance that the risk management systems put in place are adequate with regard to BNY Mellon MEL's profile and strategy.

1.7 Key 2018 and subsequent events

During the 2018 calendar year the Company applied to the Central Bank of Ireland for a license to operate a Multilateral Trading Facility. The application was approved in December 2018 and the Company expects to commence trading in 2019.

The Company remains well capitalised with considerable financial resources primarily held in cash at a related bank counterparty.

1.8 **Key metrics**

The following are considered key metrics for BNY Mellon MEL:



Table 1: KM1 - Key metrics

| Own Funds | 2018 | | | |
|--|--------|--|--|--|
| Available capital (€000s)¹ | | | | |
| Common Equity Tier 1 (CET1) capital | 19,671 | | | |
| Tier 1 capital | 19,671 | | | |
| Total capital | 19,671 | | | |
| Risk-weighted assets (€000s)² | | | | |
| Total risk-weighted assets (RWA) | 6,619 | | | |
| Risk-based capital ratios as a percentage of RWA | | | | |
| CET1 ratio | 297.2% | | | |



Pillar 3 disclosure 2018 · 9 Executive summary

| Own Funds | 2018 |
|---|--------|
| Tier 1 ratio | 297.2% |
| Total capital ratio | 297.2% |
| Additional CET1 buffers requirements as a percentage of RWA | |
| Capital conservation buffer requirement | 1.875% |
| Countercyclical capital buffer | —% |
| CET1 available to meet buffers after meeting the bank's minimum capital requirements, and, if applicable, TLAC requirements | 289.2% |
| Basel III leverage ratio | |
| Total Basel III leverage ratio exposure measure (€000s) | 19,708 |
| Basel III leverage ratio | 99.8% |

¹2018 capital as stated is after the inclusion of audited losses for the year.

Thus the common equity tier 1, total tier 1 and total capital ratios remain in excess of the minimum regulatory requirement of 4.5%, 6.0% and 8.0% respectively.

1.9 Article 436 CRR - Scope of application

BNY Mellon Group ('BNY Mellon') is a global investments company dedicated to helping its clients manage and service their financial assets throughout the investment lifecycle. Whether providing financial services for institutions, corporations or individual investors, BNY Mellon delivers informed investment management and investment services in 35 countries and more than 100 markets. As of 31 December 2018, BNY Mellon had \$33.1 trillion in assets under custody and/or administration, and \$1.7 trillion in assets under management. BNY Mellon can act as a single point of contact for clients looking to create, trade, hold, manage, service, distribute or restructure investments. BNY Mellon is the corporate brand of The Bank of New York Mellon Corporation (NYSE: BK). Additional information is available on www.bnymellon.com/newsroom for the latest company news.

BNY Mellon MEL is an Irish incorporated company, wholly owned by BNY Mellon.

The immediate parent undertaking of the Company is BNY Mellon Clearing Holding Company, LLC, a company registered in the United States of America holds a 75% stake in the Company and the residual 25% is held by Trinity Residual Limited, company incorporated under the laws of Bermuda.

BNY Mellon MEL operates within the Markets Group ('Markets') division of BNY Mellon, which consists of the foreign exchange, collateral services, securities lending, prime services and capital markets.

The legal entity structure of BNY Mellon MEL is illustrated in Figure 1.



²2018 RWAs include the latest operational risk RWAs, updated in line with the audited results for the year.

Figure 1: BNY Mellon MEL legal entity structure at 31 December 2018



Basis of consolidation

| Entity name | Consolidation basis | Services provided |
|---|-----------------------------------|--|
| BNY Mellon Markets Europe Limited ('BNY Mellon MEL') | No subsidiaries for consolidation | The strategic focus of the business is to establish a Multilateral Trading Facility and the provision of innovative solutions to existing and new clients. |

1.10 Core business lines

The strategic focus of the business is to establish a Multilateral Trading Facility and the provision of innovative solutions to existing and new clients.



Executive summary Pillar 3 disclosure 2018 · 11

Capital



2 Article 437 CRR - Own funds



The following risk metrics present BNY Mellon MEL's key risk components as at 31 December 2018.

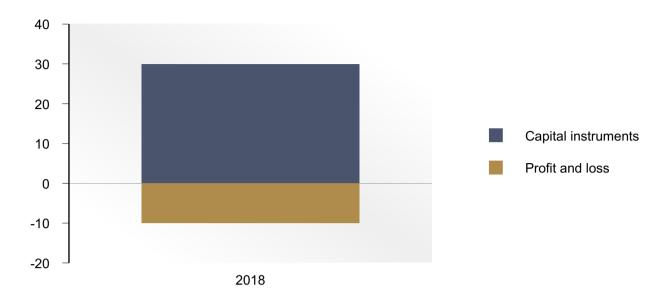
Total assets (€000s) €19,708

Common Equity Tier 1 capital (€000s) €19,671

Total own funds (€000s) €19,671



Composition of regulatory capital (€m)



This section provides an overview of the regulatory balance sheet and composition of BNY Mellon MEL's regulatory capital. There are a number of differences between the balance sheet prepared in accordance with International Financial Reporting Standards ('IFRS') and Pillar 3 disclosures published in accordance with prudential requirements.

BNY Mellon MEL's regulatory capital is defined by CRD IV and includes:

• Common equity tier 1 capital which is the highest quality form of regulatory capital under Basel III comprising common shares issued and related share premium, retained earnings and other reserves excluding the cash flow hedging reserve, less specified regulatory adjustments

Table 2: CC2 - Reconciliation of regulatory capital

These tables show a reconciliation of BNY Mellon MEL's balance sheets on a consolidated basis prepared in accordance with FRS 101: Reduced Disclosure Framework and the regulatory balance sheet prepared under prudential rules. The regulatory balance sheet forms the basis for the calculation of regulatory capital requirements.

| At 31 December 2018 (€000s) | Statutory accounts balance sheet | Regulatory adjustments | Regulatory balance sheet |
|-----------------------------------|----------------------------------|------------------------|--------------------------|
| Assets | | | |
| Cash at bank and in hand | 19,708 | _ | 19,708 |
| Total assets | 19,708 | _ | 19,708 |
| | | | |
| Liabilities | | | |
| Amounts due to group undertakings | 5 | _ | 5 |
| Accruals and deferred income | 31 | _ | 31 |
| Other creditors | 1 | _ | 1 |



Capital Pillar 3 Disclosure 2018 · 13

| | · · · · · · · · · · · · · · · · · · · | | |
|------------------------------|---------------------------------------|------------------------|--------------------------|
| At 31 December 2018 (€000s) | Statutory accounts balance sheet | Regulatory adjustments | Regulatory balance sheet |
| Total liabilities | 37 | _ | 37 |
| | | | |
| Shareholders' equity | | | |
| Called up share capital | 1,000 | _ | 1,000 |
| Capital contribution | 29,000 | _ | 29,000 |
| Profit and loss | (10,329) | _ | (10,329) |
| Other reserves | _ | _ | _ |
| Equity | 19,671 | _ | 19,671 |
| | | | |
| Total equity and liabilities | 19,708 | _ | 19,708 |



Table 3: EU LI1 - Differences between accounting and regulatory scopes of consolidation and the mapping of financial statement categories with regulatory risk categories

| | | | Carrying values of items | | | | |
|-----------------------------------|---|---|--------------------------------------|------------------------------------|---|--|---|
| At 31 December 2018 (€000s) | Carrying values as reported in published financial statements | Carrying values under scope of regulatory consolidation | Subject to the credit risk framework | Subject to the CCR framework | Subject to the securitisation framework | Subject to the market risk framework | |
| Cash at bank and in hand | 19,708 | 19,708 | 19,708 | _ | _ | 19,708 | _ |
| TOTAL ASSETS | 19,708 | 19,708 | 19,708 | _ | _ | 19,708 | _ |
| Amounts due to group undertakings | 5 | _ | _ | _ | _ | 5 | _ |
| Accruals and deferred income | 31 | _ | _ | | _ | 31 | _ |
| Other creditors | 1 | _ | _ | _ | _ | 1 | _ |
| TOTAL LIABILITIES | 37 | _ | _ | _ | _ | 37 | _ |



➤ Table 4: EU LI2 - Main sources of differences between regulatory exposure amounts and carrying values in financial statements

| At 31 December 2018 (€000s) | Total | Subject to the credit risk framework | Subject to the CCR framework | Subject to the securitisation framework | Subject to the market risk framework |
|--|----------|--------------------------------------|------------------------------|---|--------------------------------------|
| Assets carrying value amount under the scope of regulatory consolidation (as per template EU LI1) | 39,416 | 19,708 | _ | _ | 19,708 |
| Liabilities carrying value amount under the regulatory scope of consolidation (as per template EU LI1) | 37 | _ | _ | _ | 37 |
| Total net amount under the regulatory scope of consolidation | 39,379 | 19,708 | _ | _ | 19,671 |
| Off-balance-sheet amounts | _ | | _ | _ | _ |
| Differences in valuations | _ | | _ | _ | _ |
| Differences due to different netting rules, other than those already included in row 2 | _ | _ | _ | _ | _ |
| Differences due to consideration of provisions | _ | _ | _ | _ | _ |
| Differences due to prudential filters | (19,608) | _ | _ | _ | (19,608) |
| Difference not subject to capital requirements or subject to deduction from capital | _ | _ | _ | _ | _ |
| Exposure amounts considered for regulatory purposes | 19,771 | 19,708 | _ | _ | 63 |

Table 5: CC1 - Composition of regulatory capital

This table shows the composition of regulatory capital including all regulatory adjustments at 31 December 2018.

| Own funds (€000s) | 2018 | 2017 |
|---------------------------------|----------|------|
| Common Equity Tier 1 (CET1) | | |
| Capital instruments | 30,000 | _ |
| Profit and loss | (10,329) | _ |
| Other comprehensive income | _ | _ |
| Reserves and others | _ | _ |
| CET1 adjustments | _ | _ |
| Total CET1 | 19,671 | _ |
| Additional Tier 1 capital (AT1) | | |
| Capital instruments | _ | _ |
| Others | _ | _ |
| AT1 adjustments | _ | _ |



| Own funds (€000s) | 2018 | 2017 |
|--|--------|------|
| Total AT1 | _ | _ |
| Total Tier 1 | 19,671 | _ |
| Tier 2 capital (T2) | | |
| Capital instruments and subordinated loans | _ | _ |
| Others | _ | _ |
| T2 adjustments | _ | _ |
| Total T2 capital | _ | _ |
| Total own funds | 19,671 | _ |

Table 6: TLAC1 - Transitional own funds

The table below shows the transitional own funds disclosure at 31 December 2018.

| BNY Mellon MEL (€000s) Equity Instruments, Reserves and Regulatory Adjustments | Amount at disclosure date |
|---|---------------------------|
| CET1 capital: Instruments and Reserves | |
| Capital instruments and the related share premium accounts | 30,000 |
| of which: ordinary shares | 1,000 |
| of which: capital contribution | 29,000 |
| Retained earnings | (10,118) |
| CET1 capital before regulatory adjustments | 19,882 |
| CET1 capital: regulatory adjustments | |
| Direct and indirect holdings by the institution of the CET1 instruments of financial sector entities where the institution does not have a significant investment in those entities | _ |
| Losses for the current financial year | (211) |
| Total regulatory adjustments to CET1 | 19,671 |
| | |
| CET1 capital | 19,671 |
| AT1 capital | _ |
| | |
| Tier 1 capital | 19,671 |
| Tier 2 (T2) capital: Instruments and provisions | |
| Total regulatory adjustments to T2 capital | _ |
| T2 capital | _ |
| | |
| | |



| BNY Mellon MEL (€000s) Equity Instruments, Reserves and Regulatory Adjustments | Amount at disclosure date |
|---|---------------------------|
| Total capital | 19,671 |
| | |
| Total risk-weighted assets | 6,619 |
| Capital ratios and buffers | |
| CET1 (as a percentage of risk exposure amount) | 297.2% |
| T1 (as a percentage of risk exposure amount) | 297.2% |
| Total capital (as a percentage of risk exposure amount) | 297.2% |
| of which: capital conservation buffer requirement | _ |
| CET1 available to meet buffers (as a percentage of risk exposure amount) | 289.2% |
| Amounts below the thresholds for deduction (before risk-weighting) | |
| Direct and indirect holdings by the institution of the CET1 instruments of financial sector entities where the institution has a significant investment in those entities | _ |



Table 7: CCA - Main features of regulatory capital instruments

This table provides a description of the main features of regulatory instruments issued at 31 December 2018 and included as either tier 1 or tier 2 capital in Table 5.

| Capital instruments main features (1) | denominated in Euro |
|---|--------------------------------------|
| Issuer | BNY Mellon Markets Europe Limited |
| Governing law(s) of the instrument | Irish |
| | |
| Regulatory treatment | |
| Transitional CRR rules | Not applicable |
| Post-transitional CRR rules | Common Equity Tier 1 |
| Instrument type | Ordinary Shares |
| Amount recognised in regulatory capital | €1 million |
| Nominal amount of instrument | €1 million |
| Issue price | €1 million |
| Redemption price | Not applicable |
| Accounting classification | Shareholders' equity |
| Original date of issuance | December 2018 |
| Perpetual or dated | No maturity |
| Issuer call subject to prior supervisory approval | No |



Ordinary shares issue

| Capital instruments main features ⁽¹⁾ | Ordinary shares issue denominated in Euro |
|--|---|
| Capital instruments main features " | denominated in Euro |

Coupons / dividends

| Fixed or floating dividend/coupon | Not applicable |
|--|---------------------|
| Coupon rate and any related index | Not applicable |
| Existence of a dividend stopper | No |
| Fully discretionary, partially discretionary or mandatory (in terms of timing) | Fully discretionary |
| Fully discretionary, partially discretionary or mandatory (in terms of amount) | Fully discretionary |
| Existence of step up or other incentive to redeem | No |
| Write-down features | No |
| Non-compliant transitioned features | No |

Note ⁽¹⁾: this table is based on Annex II of ITS Regulation (EU) No. 1423/2013. Some 'not applicable' lines have been omitted.

Capital and reserves

| | 2018 | 2017 | |
|--------------------------------------|-----------|-----------|--|
| Authorised | € | € | |
| 1,000,000 ordinary shares of €1 each | 1,000,000 | 1,000,000 | |
| Allotted, called up and fully paid | | | |
| 1,000,000 ordinary shares of €1 each | 1,000,000 | 1,000,000 | |

The holders of ordinary shares are entitled to receive dividends as declared from time to time and are entitled to one vote per share at meetings of the Company.





3 Article 438 CRR - Capital requirements

The following risk metrics present BNY Mellon MEL's key risk components as at 31 December 2018.

Total risk exposure amount (€000s)

€6,619

Total capital requirement (€000s)

€530

BNY Mellon MEL shall comply with the requirements laid down in Article 92 of this Regulation and in Article 73 of Directive 2013/36/EU. (Article 92 Own funds requirements to satisfy (a) a Common Equity Tier 1 capital ratio of 4.5 %; (b) a Tier 1 capital ratio of 6 %; (c) a total capital ratio of 8 %)

Under the Capital Requirements Regulation 575/2013 ('CRR'), BNY Mellon MEL operating as a Multilateral Trading Facility ('MTF') is to hold own funds of the higher of:

- 1. 8% of the risk-weighted exposure amounts for each of the exposure classes OR
- 2. Fixed Overhead Requirements (eligible capital of at least one quarter of the fixed overheads of the preceding year) or
- 3. €730k minimum capital

Risk exposure by risk type at 31 December 2018 (€000s)









^{*} Standardised approach

3.1 **Calculating capital requirements**

CRD IV allows for different approaches for calculating capital requirements. The standardised approach is used for calculating the risk-weights assigned to each risk component including credit risk, counterparty credit risk, market risk and operational risk.



Table 8: EU OV1 - Overview of RWAs

This table shows the risk-weighted assets for BNY Mellon MEL using the standardised approach and their respective capital requirements.


| | Risk exposure amount | Capital requirements |
|--|----------------------|----------------------|
| Type of risk (€000s) | 31-Dec-18 | 31-Dec-18 |
| Credit risk* | 3,942 | 315 |
| Counterparty credit risk* | _ | _ |
| Settlement risk | _ | _ |
| Market risk* | 63 | 5 |
| of which: Foreign exchange position risk | 63 | 5 |
| Operational risk* | 2,614 | 209 |
| of which: Standardised approach | 2,614 | 209 |
| Credit Valuation Adjustment* | - | _ |
| Total | 6,619 | 530 |
| | | |
| Total capital | | 19,671 |
| Surplus capital | | 19,141 |

^{*}Standardised approach.

BNY Mellon MEL's capital management strategy is to maintain appropriate capital commensurate with the risks and business strategy of the firm and to ensure capital is sufficient to meet the risk appetite requirements in relation to the regulatory expectations.

Pillar 3 Disclosure 2017 · 21 Capital Requirements





Article 435 CRR - Risk management objectives and policies



Given the critical role that BNY Mellon plays supporting clients and its status as a Global Systemically Important Financial Institution ('G-SIFI'), the financial stability of all of its constituent legal entities, throughout market cycles and especially during periods of market turbulence, is recognised at the Corporation level as an imperative. Clients and market participants need to have confidence that the Corporation's many legal entities will remain strong and continue to deliver operational excellence and maintain an uninterrupted service. Therefore, BNY Mellon MEL, and BNY Mellon Corporation as a whole, are committed to maintaining a strong balance sheet and, as a strategic position, assumes less risk than many financial services companies.

BNY Mellon has developed an enterprise risk management program that is designed to ensure that:

- Risk limits are in place to govern its risk-taking activities across all businesses and risk types
- Risk appetite principles are incorporated into its strategic decision making processes
- · Monitoring and reporting of key risk metrics to senior management and the Board takes place; and
- There is a capital planning process which incorporates both economic capital modelling and a stress testing programme



4

The BNY Mellon MEL Board has adopted a conservative risk appetite to maintain a strong capital position and balance sheet throughout all market cycles with strong liquidity, superior asset quality and a robust capital structure whilst delivering operational excellence to meet stakeholders' expectations.

4.1 Board of Directors

The responsibilities of the Board include setting the company's strategic aims, providing the leadership to put them into effect, supervising the management of the business and reporting to shareholders on their stewardship. The Board's actions are subject to laws, regulations and the shareholder in a general meeting.

The Board is responsible for:

- the effective, prudent and ethical oversight of the Company
- setting the business strategy for the Company
- ensuring that risk and compliance are proper, and managed in the Company

The Board meets at least quarterly and the directors who served during 2018 were:

| Board member | Function at BNY Mellon MEL | Name of the other company in which an external function is exercised | Location (country) | Type of activities | Listed company (Y/N) | External mandate (title) | Capital connection with BNY Mellon MEL (Y/N) |
|-----------------|--|---|-----------------------|--------------------|----------------------|--------------------------|--|
| B Walsh | Executive Director and Chief Executive Officer | | | | | | |
| J Duffy | Non-Executive Director | | | | | | |

Note: M O'Conner was appointed as a Independent Non-Executive Director and Chairperson on 1 February 2019

BNY Mellon MEL has a commitment to diversity and inclusion. This commitment is not only important to BNY Mellon MEL's culture and to each director as individuals, it is also critical to BNY Mellon MEL's ability to serve its clients and grow its business. BNY Mellon MEL recognises the benefits of having individuals with diverse backgrounds, experience and viewpoints on the Board for the different perspective and unique contributions they provide. Board appointments are based on an individual's knowledge, skills, experience, performance, and other valid role-related requirements.

4.2 Risk governance

The BNY Mellon MEL Board is the senior strategic and decision making body. The Board delegates day to day responsibility for managing the business to the Operating Committee ('OpCom') according to approved plans, policies and risk appetite.

BNY Mellon MEL Operating Committee

This committee is a forum for the business and control partners to review and challenge the business performance, operations and risk. The OpCom collates, reviews and challenges the updates provided by representatives of the first, second and third lines of defence.

The OpCom escalates issues and presents approval requests to the Board. The Board delegates operational oversight and challenge to the OpCom and any presentation to the Board will have undergone thorough analysis, review and challenge before being presented to the Board level.



The OpCom will notify the existing BNY Mellon EMEA Markets Business Acceptance Committee ('BAC') of any new business enabled under standard terms. It is expected that the vast majority of BNY Mellon MEL's new business will be entered into on standard terms and in accordance with this scenario. However, any proposed new business under non-standard terms will be referred to and must be approved by the BAC before agreements are executed (see "EMEA & APAC Markets Business Acceptance Committee ('BAC')" below).

The OpCom may also escalate risk issues and concerns to the existing BNY Mellon EMEAMarkets Business Risk Committee ('BRC'). BNY Mellon MEL will also present a monthly briefing to this committee to detail activity and risk measures.

OpCom further delegates specific responsibilities to various committees and councils to provide an appropriate oversight and direction to various risk and regulatory processes and activities, including:

BNY Mellon MEL Risk and Capital Management Council

The purpose of the BNY Mellon MEL Risk and Capital Management Council ('RCMC') is to ensure:

- · adequate oversight of the identification, assessment and monitoring of material risks
- · that the firm holds appropriate capital reserves relative to those risks; and
- that BNY Mellon MEL continues to meet its Capital Assessment and Capital Planning regulatory requirements

The Council normally aims to meet quarterly and at a minimum of four times per year. Additional ad hoc meetings may be called with the agreement of the Chair. The attendees are the CEO and representatives from Capital Adequacy, Finance, Operations, Legal, Compliance and Risk.

EMEA & APAC Markets Business Acceptance Committee

BAC provides governance over new and modified direct business relationships for BNY Mellon Markets. The committee is focused on reviewing and approving non-standard relationships.

The purpose of the EMEA & APAC Markets Business Acceptance Committee ('BAC') is to:

- Review and approval of non-standard client contracts and market agreements
- Review and approval of binding requests for proposals ('RFPs') and service level agreements ('SLAs')
- Apply business acceptance process to new actions or business relating to systemically significant client relationships
- Review and approval of financial proposals being made to a new or existing client
- · Review and approval of new or amended contractual commitments; and
- The Committee will consider the impact on resolvability of project proposals using the company's legal entity rationalization criteria as a reference

The Committee refers business proposals with the potential to impact resolvability to the Entity Governance Committee for consideration.

EMEA Markets Business Risk Committee

As a part of the Markets Line of Business, the appropriate governance forum for BNY Mellon MEL new products and services is the EMEA Markets Business Risk Committee.

The purpose of the EMEA Markets Business Risk Committee ('BRC') is to:



- · Review key risk and control issues, and related initiatives
- Provide transparency of the key risk and control issues specific to EMEA
- Review, assess and approve new products and material changes to existing products
- · Review key risks posed by current and future conflicts of interests
- · Discuss and review the root cause analysis provided for significant operational losses
- Review key risk and key performance indicators
- Review material gaps identified and status of action plans from Risk and Control Self-Assessments and High-level Assessment
- Discuss material audit, regulatory, legal and compliance initiatives

4.3 Risk management framework

In line with global policy, BNY Mellon MEL has adopted the 'Three Lines of Defense' model in deploying its risk management framework (figure 3 below). The first line of defense ('1LOD') is the business or, in some cases, business partner level. The business takes and owns the risk associated with activities, and it manages the risks and the related control processes and procedures on an operational basis. The Risk Management and Compliance functions are the second line of defense ('2LOD') and own the enterprise-wide risk management framework and provide independent oversight of the 1LOD, ensuring that policies are adhered to and challenged. The third line of defense ('3LOD') is Internal Audit, which independently provides BNY Mellon MELs Board and senior management with the assurance that the governance structures, risk management and internal controls in place are effective.

Risk Management develops, maintains and ensures compliance with specific regulations for risk governance and oversight, risk culture, risk function, risk management framework (including risk appetite statement, risk policies, risk management procedures), risk management operating model (including risk registers and management information) and risk models oversight, in accordance with the BNY Mellon regional model and recognizing best market practice to ensure BNY Mellon MEL develops a well-controlled environment and an environment where risks as well understood and managed. This model encourages a proactive culture of managing risks across all risk teams.



Figure 3: Managing Three Lines of Defense

Three Lines of Defense 1st Businesses, corporate staff and legal entities Understand and manage the risks inherent Businesses/Legal Entities in their business, including those associated with products and clients Risk and Compliance 2 > Assume full ownership through identifying, managing and monitoring risks Internal Audit 3 > Ensure that controls and sound business-level policies are in place Operate within their risk appetite Escalate issues in a timely manner BNY Mellon assets, brand Risk and compliance and reputation Provides independent oversight and challenge of risk management by the first line Owns enterprise risk and compliance framework, including policies, measures and limits Internal Audit > Monitors the effectiveness of the accuracy of Risk and Compliance reports, compliance with laws and regulations, Businesses/Legal Entities/Corporate Staff and timely remediation of deficiencies Identifies and anticipates known risks and emerging issues; reports on enterprise-wide risks Internal audit > Acts independently from first two lines of defense > Conducts risk-based audits > Monitors effectiveness of governance, risk management and internal controls, including how the first and second lines meet their risk management responsibilities > Reports on the company's effectiveness in identifying and controlling risks > Tracks and validates resolution of audit issues

BNY Mellon Risk and Compliance policies and guidelines provide the framework for BNY Mellon MEL's risk identification, internal controls, monitoring, reporting and escalation. Risks are managed within specialist risk teams (e.g. market, credit, operational) or via line of business risk teams.

4.4 Risk appetite

The Risk Appetite Statement is an integral part of the management of BNY Mellon MEL and is governed by the BNY Mellon Corporate Policy.

BNY Mellon MEL is committed to ensuring that, in executing on its strategic and operational plans, it at all times operates within its own risk appetite. In order to achieve this, BNY Mellon MEL is committed to having a robust risk appetite process, risk appetite metrics that are monitored by the Operating Committee on a quarterly basis, and owned by the Board.

BNY Mellon MEL's Risk Appetite uses the BNY Mellon Risk Universe, which specifically uses the following material risk categories. Each of these risk categories is incorporated into the Risk Appetite Framework and Risk Appetite Statements in a manner consistent with the extent to which each risk category is relevant to the business being conducted:

Strategic risk



- Operational risk
- · Credit risk
- Market risk
- Liquidity risk

For each statement, we define a threshold or boundary value for acceptable risk exposure and the associated measures.

4.5 Risk register

The BNY Mellon MEL Risk Register is a risk management tool used for the identification, assessment, documentation and mitigation of the key risks associated with the legal entity.

The Risk Register is prepared and owned by the Legal Entity Risk Officer ('LERO'). Senior Risk Managers of each Line of Business ('LOB RMs'), Risk Management function heads (e.g. Credit Risk) and key representatives from the Lines of Business/Legal Entities contribute to the Risk Register sign off. The Risk Register is presented through the legal entity governance structures and is updated at least annually or upon significant change.

4.6 Risk culture

BNY Mellon MEL places significant importance on continually improving and strengthening its risk management approach and capabilities, including strong governance, policy, process, risk measurement and appropriate incentives. This emphasis, in conjunction with a defined strategy and focused programs related to risk awareness, has fostered a sound and evident risk culture throughout BNY Mellon MEL.

Culture is the internal compass that guides actions and behaviours both within and outside of the formal risk framework. BNY Mellon prides itself on having a culture of conservative and prudent risk taking, placing the highest priority on operating within a well-defined risk appetite and management framework.

BNY Mellon culture values risk awareness, forthright and frequent communications, openness, constructive challenge, and ownership of risk and compliance in both the business and control functions. Risk culture principles at BNY Mellon include:

- thoroughly assessing risks
- escalating issues quickly
- recognizing that we cannot outperform our competitors unless we manage our risks effectively
- balancing risk against reward in everything that we do
- agreeing that communication and transparency are essential

4.7 Stress testing

Capital Stress testing is undertaken within BNY Mellon MEL to monitor and quantify risk exposures and capital requirements to ascertain whether or not there are sufficient capital resources on a forward-looking basis. The process involves developing stressed scenarios that identify an appropriate range of adverse circumstances of varying nature, severity and duration relevant to BNY Mellon MEL's risk profile and business activities. BNY Mellon MEL's stress testing programme assesses the capital strength and enhances the resilience to external shocks. It also helps senior management understand and mitigate risks,



and informs decision about capital levels. The stress testing programme is overseen by the Capital and Stress Testing Group, and results are reported, where appropriate, to the Operating Committee and the Board.

4.8 Internal capital adequacy assessment process ('ICAAP')

An ICAAP document is produced at least annually for BNY Mellon MEL on a consolidated basis, including its subsidiaries. The process and document is owned by BNY Mellon MEL Board. The purpose of the ICAAP is to:

- Ensure the ongoing assessment and monitoring of the Company's risks and the approaches used to mitigate those risks, such that they remain within the Risk Appetite established by the Board of BNY Mellon MEL
- Determine the capital requirement for the residual risk exposure at the point when the assessment is made and also over the Company's three-year planning horizon, both under baseline and internally assessed stressed conditions
- Document the capital adequacy assessment process both for internal stakeholders and for prudential supervisors
- Provide the necessary information so that senior management, including the Board, can make decisions about the amount of capital that is required and the approach to risk management
- Provide on-going assessment and monitoring of BNY Mellon MEL's capital risks such that they
 remain within the risk appetite established by the Board
- Determine how much capital is likely to be necessary to support those risks at the moment the
 assessment is made and also over the firm's three-year planning horizon, both under baseline and
 stressed conditions; and
- Provide the necessary information so that senior management and the Board can make decisions about the amount of capital that is required and the approach to risk management that should be adopted

In addition to ensuring that there is sufficient capital to cover Economic Risk and to meet capital requirements under internally assessed stressed conditions, the Company's objective is also to maintain capital in excess of its Risk Appetite.





5 Article 442 CRR - Credit risk adjustments

The following risk metrics present BNY Mellon MEL's key risk components as at 31 December 2018.

Standardised net credit exposure (€000s)

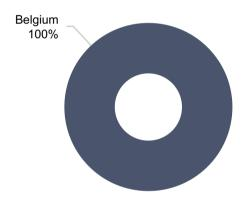
€19,708

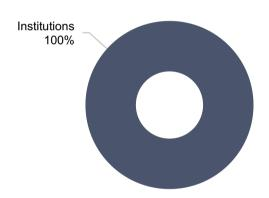
Total on- and off-balance sheet exposures (€000s)

€19,708

Standardised net credit exposure by country at 31 December 2018

Standardised net credit exposure by counterparty at 31 December 2018





5.1 Definition and identification

Credit risk is the risk of financial loss to the Company if a customer or counterparty to a financial instrument fails to meet its contractual obligations, and arises principally from the Company's receivables from customers.

The Company's exposure to credit risk is limited to the default risk from Bank counterparties with which the Company holds its cash and debtors arising from its business operations.

Understanding, identifying and managing Credit risk is a central element of BNY Mellon's successful risk management approach. BNY Mellon MEL's Credit risk is managed in line with the BNY Mellon's Risk Appetite to minimise losses whilst identifying future potential risks.



5.2 **Analysis of credit risk**

BNY Mellon MEL's minimum credit risk capital requirement is calculated using the standardised approach and is expressed as 8% of risk-weighted exposures. Where available, issuer ratings from External Credit Assessment Institutions ('ECAI') are used in the determination of the relevant risk-weighting across all exposure classes. Where ECAI ratings differ, the more conservative rating is applied.

A breakdown of BNY Mellon MEL's credit risk exposures as at 31 December 2018 is provided below.

The definitions below may be used in the following tables:

- Exposure at Default ('EAD') is defined as the amount expected to be outstanding, after any credit risk mitigation, if and when a counterparty defaults. Exposure reflects drawn balances as well as allowance for undrawn amounts of commitments and contingent exposures over a one-year time horizon. As such, exposure in this context may differ from statutory IFRS accounting balance sheet carrying values
- Credit Conversion Factor ('CCF') converts the amount of a free credit line and other off-balance sheet transactions (with the exception of derivatives) to an EAD amount
- Credit Risk Mitigation ('CRM') is defined as a technique to reduce the credit risk associated with an exposure by application of credit risk mitigants such as collateral, guarantees and credit protection
- **Geographic area** is based on the country location of the counterparty
- Residual maturity is defined as the period outstanding from the reporting date to the maturity or end date of an exposure

Table 9: EU CRB-B - Total and average net amount of exposures

The following tables show the credit risk pre-CRM techniques using the standardised approach by exposure class at 31 December 2018.

| Exposure class (€000s) | Net value at the end of the period | Average net value over the period |
|------------------------|------------------------------------|-----------------------------------|
| Institutions | 19,708 | 19,708 |
| Other items | - | _ |
| Total | 19,708 | 19,708 |



Table 10: EU CRB-C - Geographical breakdown of exposures

This table shows the pre-CRM exposure by class and by geographic area of the counterparty.

| 31 December 2018 (€000s) | Belgium | Other | Total |
|--------------------------|---------|-------|--------|
| Institutions | 19,708 | _ | 19,708 |
| Other items | _ | _ | _ |
| | | | |
| Total | 19,708 | _ | 19,708 |





Table 11: EU CRB-D - Concentration of exposures by counterparty types

This table shows the credit exposure pre-CRM classified by class and by counterparty type.

| 31 December 2018 (€000s) | General governments | Credit institutions | Other financial corporations | Various balance sheet Items | Total |
|--------------------------|------------------------|------------------------|------------------------------|-----------------------------------|--------|
| Institutions | _ | 19,708 | _ | _ | 19,708 |
| Other items | _ | | _ | _ | _ |
| Total | _ | 19,708 | | _ | 19,708 |



Table 12: EU CRB-E - Maturity of exposures

This table shows the exposure post credit risk mitigation, classified by credit exposure class and residual maturity.

| 31 December 2018 (€000s) | On demand | Less than 1 year | Less then 5 years | No stated maturity | Total |
|--------------------------|-----------|---------------------|-------------------|--------------------|--------|
| Institutions | 19,708 | _ | _ | _ | 19,708 |
| Other items | _ | _ | _ | _ | _ |
| Total | 19,708 | _ | _ | _ | 19,708 |

5.3 Analysis of past due and impaired exposures

An aspect of credit risk management relates to problem debt management, which entails early problem identification through to litigation and recovery of cash where there is no realistic potential for rehabilitation.

The following tables provide an analysis of past due and impaired exposures using the following definitions:

- Past due exposure is when a counterparty has failed to make a payment when contractually due
- Impaired exposure is when the entity does not expect to collect all the contractual cash flows when they are due

As at 31 December 2018, BNY Mellon MEL had no material impaired assets for which a specific or general provision was required. There were no material assets past due greater than 90 days. BNY Mellon MEL did not incur any material write-offs of bad debts or make any recovery of amounts previously written off during the year.



Table 13: EU CR1-A - Credit quality of exposures by exposure class and instrument

This table provides a comprehensive picture of the credit quality of on- and off-balance sheet exposures pre-credit risk mitigation.

BNY MELLON Pillar 3 Disclosure 2017 · 31 Credit Risk

| | Credit risk Exposures adjustments | | | Credit risk adjustment | | | |
|---|-----------------------------------|-------------------|----------|------------------------|------------------------|--------------------------|------------|
| Counterparty type 31 December 2018 (€000s) | Defaulted | Non- defaulted | Specific | General | Accumulated write-offs | charges of the period | Net values |
| Credit institutions | _ | 19,708 | _ | _ | _ | _ | 19,708 |
| Total | _ | 19,708 | _ | _ | _ | | 19,708 |

Table 14: EU CR1-B - Credit quality of exposures by industry

This table provides a comprehensive picture of the credit quality of on- and off-balance sheet exposures by industry type.

| | | Credit risk Exposures adjustments | | | Credit risk adjustment | | |
|---|-----------|--------------------------------------|----------|---------|------------------------|-----------------------|---------------|
| Industry type 31 December 2018 (€000s) | Defaulted | Non- defaulted | Specific | General | Accumulated write-offs | charges of the period | Net values |
| Other services | _ | 19,708 | _ | _ | _ | _ | 19,708 |
| Total | _ | 19,708 | _ | _ | _ | _ | 19,708 |
| Of which: Loans | _ | | | _ | _ | _ | _ |

Table 15: EU CR1-C - Credit quality of exposures by geography

This table provides a comprehensive picture of the credit quality of on- and off-balance sheet exposures by country using the IFRS methodology.

| | E | Exposures | | redit risk ustments | Credit risk adjustment | | |
|---|-----------|-------------------|----------|------------------------|---------------------------|-----------------------|---------------|
| Counterparty type 31 December 2018 (€000s) | Defaulted | Non- defaulted | Specific | General | Accumulated write-offs | charges of the period | Net values |
| Belgium | _ | 19,708 | _ | _ | _ | _ | 19,708 |
| Other | _ | _ | _ | _ | _ | _ | _ |
| Total | _ | 19,708 | _ | _ | _ | _ | 19,708 |





6 Article 453 CRR - Credit risk mitigation

The following risk metrics present BNY Mellon MEL's key risk components as at 31 December 2018.

Total exposures unsecured (€000s)

€19,708

Total exposures secured (€000s)



Currently BNY Mellon MEL does not undertake any Credit Risk Mitigation techniques.

6.1 Netting

BNY Mellon MEL did not have any derivative positions as at 31 December 2018 and so does not currently make use of ISDA master netting agreements.

6.2 Collateral valuation and management

BNY Mellon MEL does not currently engage in collateral agreements.

6.3 Wrong-way risk

BNY Mellon MEL does not hold collateral so is not exposed to wrong-way risk.

6.4 Credit concentration risk

Credit concentration risk is the risk of loss resulting from risk concentrations as a result of insufficient diversification (including single name, industry and country concentration risk). BNY Mellon MEL does have balance sheet exposure to a BNY Mellon banking entity in Belgium giving rise to credit concentration risk.



Table 16: EU CR3 - Credit risk mitigation techniques - overview

This table shows the extent of credit risk mitigation techniques utilised.

| 31 December 2018 (€000s) | Exposures unsecured: carrying amount | Total exposures secured | Exposures secured by collateral | Exposures secured by financial guarantees | Exposures secured by credit derivatives |
|-----------------------------|---|-------------------------------|---------------------------------------|--|--|
| Total loans | 19,708 | _ | _ | _ | _ |



| 31 December 2018 (€000s) | Exposures unsecured: carrying amount | Total exposures secured | Exposures secured by collateral | Exposures secured by financial guarantees | Exposures secured by credit derivatives |
|--------------------------|---|-------------------------------|---------------------------------------|--|--|
| Total debt securities | _ | _ | _ | _ | _ |
| Total exposures | 19,708 | _ | _ | _ | _ |
| Of which defaulted | _ | _ | _ | _ | |





Article 444 CRR - External credit rating assessment institutions 7

The following risk metrics present BNY Mellon MEL's key risk components as at 31 December 2018.

Risk-weighted asset density

20%

Total credit risk exposure post CCF and CRM (€000s)

€19,708

The standardised approach requires BNY Mellon MEL to use risk assessments prepared by External Credit Assessment Institutions ('ECAIs') to determine the risk weightings applied to rated counterparties. BNY Mellon MEL uses S&P Global Ratings, Moody's and Fitch Ratings as its chosen ECAIs consistent with Group policy.



Table 17: Mapping of ECAls credit assessments to credit quality steps

BNY Mellon MEL uses Credit Quality Steps ('CQS') to calculate the RWAs associated with credit risk exposures. Each CQS maps to the ECAIs' credit assessments.

This table shows the mapping of BNY Mellon MEL's nominated ECAIs' credit assessments to the credit quality steps.

| Credit quality steps | S&P Global Ratings | Moody's | Fitch Ratings |
|----------------------|--------------------|----------------|----------------|
| 1 | AAA to AA- | Aaa to Aa3 | AAA to AA- |
| 2 | A+ to A- | A1 to A3 | A+ to A- |
| 3 | BBB+ to BBB- | Baa1 to Baa3 | BBB+ to BBB- |
| 4 | BB+ to BB- | Ba1 to Ba3 | BB+ to BB- |
| 5 | B+ to B- | B1 to B3 | B+ to B- |
| 6 | CCC+ and below | Caa1 and below | CCC+ and below |



Table 18: Credit quality steps and risk-weights

ECAI risk assessments are used for each exposure class except eligible retail exposures which are assigned a risk-weight of 75%. In accordance with the regulations, institutions with a residual maturity of three months or less denominated and funded in the national currency of the borrower shall be assigned a risk-weight different to institutions with a risk weight of more than three months. This distinction is shown in the table below.

This table shows the prescribed risk-weights associated with the credit quality steps by exposure class.



| Credit quality steps and risk-weights | CQS 1 | CQS 2 | CQS 3 | CQS 4 | CQS 5 | CQS 6 |
|---------------------------------------|-------|-------|-------|-------|-------|-------|
| Exposure class | 1 | 2 | 3 | 4 | 5 | 6 |
| Central governments and central banks | 0% | 20% | 50% | 100% | 100% | 150% |
| Institutions maturity <= 3 months | 20% | 20% | 20% | 50% | 50% | 150% |
| Institutions maturity > 3 months | 20% | 50% | 50% | 100% | 100% | 150% |
| Corporates | 20% | 50% | 100% | 100% | 150% | 150% |
| Collective investment undertakings | 20% | 50% | 100% | 100% | 150% | 150% |
| Unrated institutions | 20% | 50% | 100% | 100% | 100% | 150% |

The risk systems maintain the credit quality step mappings to customers in their database. When calculating the risk-weighted value of an exposure using the ECAI risk assessments, the system will identify the customer, the maturity of the transaction and the relevant credit quality step to determine the risk-weight percentage.

Table 19: EU CR4 - Credit risk exposure and credit risk mitigation ('CRM') effects

This table shows the effect of the standardised approach on the calculation of capital requirements for BNY Mellon MEL. Risk-weighted exposure amount ('RWA') density provides a synthetic metric on the riskiness of each portfolio.

| | Exposures bef | ore CCF and CRM | Exposures p | | | |
|--|---------------|--------------------|--------------|----------|-------|----------------|
| European along | balance sheet | amount | balance shee | t amount | | DIA/A |
| Exposure class 31 December 2018 (€000s) | On- | Off- | On- | Off- | RWA | RWA density |
| Institutions | 19,708 | _ | 19,708 | _ | 3,942 | 20% |
| Other items | _ | _ | _ | _ | _ | —% |
| | | | | | | |
| Total | 19,708 | _ | 19,708 | _ | 3,942 | 20% |

Table 20: EU CR5 - Credit risk exposure by risk weight post CCF and CRM

This table shows the breakdown of exposures after the application of both conversion factors and risk mitigation techniques.

| Exposure class 31 December 2018 (€000s) | -% | 20% | 100% | 150% | 250% | Other | Total |
|--|--------------|--------|------|------|------|-------|--------|
| Institutions | _ | 19,708 | _ | _ | _ | _ | 19,708 |
| Other items | _ | _ | _ | _ | _ | | _ |
| | | | | | | | |
| Total | - | 19,708 | | | | _ | 19,708 |





8 Article 439 CRR - Exposure to counterparty credit risk

Counterparty credit risk is the risk of a counterparty to a contract defaulting before fulfillment of cash-flow obligations. The size of the potential loss could be reduced by the application of netting or collateral agreements with the counterparty.

8.1 Credit valuation adjustment

The credit valuation adjustment is the capital charge for potential mark-to-market losses resulting from the deterioration of counterparty's credit quality. The standardised approach uses the external credit rating of each counterparty and includes the effective maturity and exposure at default.

As at 31 December 2018 BNY Mellon MEL did not have any trading book positions, or counterparty credit risk originating from banking book derivative positions, hence it is not necessary to disclose table EU CCR1 on analysis of the counterparty credit risk exposure by approach.

8.1.1 Credit valuation adjustment capital charge

As at 31 December 2018 BNY Mellon MEL did not have any trading book positions, or counterparty credit risk originating from banking book derivative positions, hence it is not necessary to disclose table EU CCR2 on credit valuation adjustments.

8.1.2 Impact of netting and collateral held on exposure values

As at 31 December 2018 BNY Mellon MEL did not have any trading book positions, or counterparty credit risk originating from banking book derivative positions, hence it is not necessary to disclose table EU CCR5 on the impact of netting and collateral held on exposures.





9 Article 443 CRR - Asset encumbrance

The following risk metrics present BNY Mellon MEL's key risk components as at 31 December 2018.

Carrying amount - encumbered assets (€000s)

Carrying amount - unencumbered assets (€000s)

€19,708



Table 21: AE-A - Encumbered assets

The carrying and fair value of encumbered assets by type, based on 2018 year-end values, are as follows:

| | | | Encumb | ered assets | | Uner | cumber | ed assets |
|-------------------------------------|--------------------|---|---------------|---|-----------------|----------------------------------|---------------|----------------------------------|
| 31 December 2018 (€000s) | Carrying amount | of which issued by other entities of the group | Fair value | of which notionally eligible EHQLA and HQLA | Carrying amount | of which EHQLA and HQLA | Fair value | of which EHQLA and HQLA |
| Assets of the reporting institution | _ | _ | | | 19,708 | _ | | |
| Loans on demand | _ | _ | | | 19,708 | _ | | |
| Equity instruments | _ | _ | _ | _ | _ | _ | _ | _ |
| Other assets | _ | _ | | | _ | _ | | |

Note: HQLA (High Quality Liquid Assets) / EHQLA (Extremely High Quality Liquid Assets).



Table 22: AE-B - Collateral

The reportable encumbered collateral received, or available for encumbrance are presented below:

| 31 December 2018 (€000s) | Fair value of encumbered collateral received or own debt securities issued of which issued by other entities of the group | |
|--|---|--|
| Collateral received by the reporting institution | | |



| | Fair value of encumbered collateral received or own debt securities issued | Fair value of unencumbere collateral received or own del securities issued available for encumbrance | |
|--|--|--|-------------------------|
| 31 December 2018 (€000s) | of which issued by other entities of the group | | of which EHQLA and HQLA |
| Own covered bonds and asset-backed securities issued and not yet pledged | | _ | _ |
| Total assets, collateral received and own debt securities issued | | | |

Table 23: AE-C - Sources of encumbrance

| 31 December 2018 (€000s) | Matching liabilities, contingent liabilities or securities lent | Assets, collateral received and own debt securities issued other than covered bonds and ABSs encumbered |
|---|---|---|
| Carrying amount of selected financial liabilities | _ | _ |
| Other sources of encumbrance | _ | _ |
| Other | _ | _ |
| Total sources of encumbrance | _ | |

Note: ABS (Asset-Backed Securities).





10 Article 446 CRR - Operational risk

The following risk metrics present BNY Mellon MEL's key risk components as at 31 December 2018.

Operational risk exposure amount (€000s)

€2,614

Operational risk capital requirements (€000s)

€209

Operational risk is the risk of loss resulting from inadequate or failed internal processes, people, systems, or from external events (including legal risk but excluding strategic and reputation risk).

Operational risk may arise from errors in transaction processing, breaches of internal control, systems and compliance requirements, internal or external fraud, damage to physical assets, and/or business disruption due to systems failures or other events. Operational risk can also arise from potential legal or regulatory actions as a consequence of non-compliance with regulatory requirements, prudent ethical standards or contractual obligations.

10.1 Operational risk management framework

BNY Mellon MEL uses the Operational Risk Management Framework ('ORMF') to capture, analyse and monitor its operational risks. The ORMF provides the processes and tools necessary to manage risk through a culture of risk awareness, a clear governance structure and well-defined policies and procedures which define the responsibilities of the first, second and third lines of defense. These tools complement each other to effectively identify, manage, mitigate (where possible), monitor and report the risks in an organised way to the appropriate governance bodies.

The ORMF defines roles and responsibilities through the global policy, using the Three Lines of Defense model as a foundation. Thus, responsibility for the management of operational risk sits first and foremost with the business and functions.

The first line is principally the businesses and business process owners, who are responsible for identifying and managing the risks inherent in the products, activities, processes and systems for which they are accountable throughout the course of their business activities.

The second line of defense, the independent Risk Management function, is responsible for reviewing and challenging the risks identified, assessed and managed by the first line of defense. EMEA Risk Management, including the Legal Entity Risk Officer ('LERO'), is also responsible for designing and maintaining the ORMF framework and partnering with the first line of defense to enable them to embed it.

The third line of defense is Internal Audit (organisationally independent from both the first and second lines of defense). A key responsibility of the third line as it pertains to the Operational Risk Management Framework is to opine on the adequacy of the framework and governance process.



Therefore, the monitoring and reporting of operational risks occurs within the business, entity and EMEA-region risk oversight functions as well as decision-making forums, such as business risk committees and BNY Mellon MEL's RCMC. The tools utilised include but are not limited to:

Risk and Control Self-Assessments ('RCSA')

A comprehensive policy for Business Groups and Business Partners to identify risks associated with key business processes, identifying and assessing the quality of controls in place to mitigate risk and assigning accountability for the effectiveness of those controls in place to mitigate that risk.

Operational Risk Events ('ORE')

A standard for the capture, notification and reporting of Operational Risk Events. The collection of internal loss data provides information for assessing the entity's exposure to Operational Risk. Analysis of loss events provides insight into the root cause and information on whether a control weakness is isolated or potentially more systemic. OREs are mapped to Basel II Operational Risk event categories and the impact to BNY Mellon MEL is identified. Information on Operational Risk event losses or gains exceeding USD10,000 are analysed to understand root cause(s) and to identify improvements needed in order to reduce the recurrence and/or magnitude of future events. All OREs (over USD10,000s) are reviewed for root cause and possible mitigating actions are reported to the RCMC monthly.

Key Risk Indicators ('KRI')

Key risk metrics designed to monitor activities which could cause financial loss or reputational damage to the legal entity. Periodic and consistent monitoring of KRIs ensures that deviations from predetermined standards can be identified.

Line Of Business High-level Assessments ('HLA')

The High-level Assessment is a qualitative assessment at the Business/Business Partner Group level. It is a consolidated review of detailed RCSA data that analyses the risk profile of the business, the quality of controls in place to mitigate risks and internal and external factors impacting the business.

The HLA is designed to ensure that Business/Business Partners and Risk Management identify, review and discuss the risks of the business including material operational risks on a regular basis. Being a Business Line exercise, the HLA does not provide specific information on Legal Entities. However, this is a useful source of information for the LERO who needs to form a view on the risks the Business Lines operating in BNY Mellon MEL have identified.

10.2 Capital resource requirement

BNY Mellon MEL calculates the Pillar 1 operational risk capital resource requirement under the Standardised Approach. BNY Mellon MEL falls under the Agency Services Basel business line which mandates a 15% beta factor to determine capital from gross income.





11 Article 445 CRR - Exposure to market risk

The following risk metrics present BNY Mellon MEL's key risk components as at 31 December 2018.

Market risk exposure amount (000s)

Market risk capital requirements (000s)



Market risk is the risk to a firm's financial condition arising as a result of adverse movements in the markets. such as foreign currency exchange rates, interest rates and equity and commodity prices.

BNY Mellon undertakes market risk within the boundaries of its risk appetite as approved by the Board of The Bank of New York Mellon Corporation. The subsidiaries that issue risk appetite statements approved by their Boards must undertake market risk within the boundaries of those statements as well.

BNY Mellon MEL has a low appetite for Market Risk. It is not part of the Company's strategy to profit from exposure to market risk through the maintenance of a trading book. The Company has a very limited exposure to non-traded Market Risk which arises from the foreign exchange risk associated with rate fluctuations on non-EUR revenues and expenses, and from interest rate risk on deposits (for the management of excess capital) placed with The Bank of New York Mellon SA/NV, Dublin Branch or other Third Party Banks. BNY Mellon MEL seeks to limit and monitor any such exposures to a level that is necessary in order to conduct its primary business activities.

Table 24: EU MR1 - Market risk

This table shows the components of the capital requirements and risk-weighted assets for market risk using the standardised approach.

BNY Mellon MEL's market risk capital requirement consists solely of foreign exchange risk.

| 31 December 2018 (€000s) | Risk weighted assets | Capital requirements |
|--------------------------|----------------------|----------------------|
| Foreign exchange risk | 63 | 5 |
| Total | 63 | 5 |





12 Article 448 CRR - Interest rate risk in the banking book

Cash flow interest rate risk is the risk that the future cash flows of a financial instrument will fluctuate because of changes in market interest rates. Fair value interest rate risk is the risk that the value of a financial instrument will fluctuate because of changes in market interest rates.

The Company has no significant interest rate risk as its interest-bearing financial assets are at a floating rate.



13 Article 449 CRR - Securitisation risk

Securitisation risk is the risk that the capital resources held in respect of assets that BNY Mellon MEL has securitised is insufficient to cover associated liabilities. As at 31 December 2018 and during the reporting period BNY Mellon MEL did not have any securitisation risk-weighted exposure.





14 Article 451 CRR - Leverage

The following risk metrics present BNY Mellon MEL's key risk components as at 31 December 2018.

Total leverage ratio exposure (€000s)

€19,708

Leverage ratio

99.8%

The leverage ratio is defined as the capital measure (the numerator) divided by the total exposure measure (the denominator), with this ratio expressed as a percentage:

In accordance with article 499 (2) and (3) of the CRR the leverage ratio is calculated based on Tier 1 capital and is the arithmetic mean of the monthly leverage ratios over the final quarter of the year. The capital measure for the leverage ratio is the Tier 1 capital of the risk-based capital framework, taking into account transitional arrangements. Total exposure measure is the sum of the following exposures:

- On-balance sheet exposures
- Derivate exposures
- Security financing transaction ('SFT') exposures
- Off-balance sheet items

Although the BNY Mellon Corporation manages its leverage ratio in line with US regulatory limits, BNY Mellon MEL itself is not subject to a leverage ratio requirement. Nevertheless BNY Mellon MEL monitors its leverage position and reports accordingly.

Leverage ratio calculation for BNY Mellon MEL as of 31 December 2018 is presented below:



Table 25: LR1 - Leverage ratio summary

with Article 429 (13) of Regulation (EU) No 575/2013 "CRR"

This table shows the summary reconciliation of accounting assets and leverage ratio exposures.

31 December 2018 (€000s)

Total assets as per published financial statements Adjustment for entities which are consolidated for accounting purposes but are outside the scope of regulatory consolidation — Adjustment for fiduciary assets recognised on the balance sheet pursuant to the applicable accounting framework but excluded from the leverage ratio exposure measure in accordance



| 31 December 2018 (€000s) | |
|---|--------|
| Adjustments for derivative financial instruments | _ |
| Adjustments for securities financing transactions (SFTs) | _ |
| Adjustment for off-balance sheet items (i.e. conversion to credit equivalent amounts of off-balance sheet exposures) | _ |
| Adjustment for intragroup exposures excluded from the leverage ratio exposure measure in accordance with Article 429 (7) of Regulation (EU) No 575/2013 | _ |
| Adjustment for exposures excluded from the leverage ratio exposure measure in accordance with Article 429 (14) of Regulation (EU) No 575/2013 | _ |
| Other adjustments | _ |
| Total leverage ratio exposure | 19,708 |
| | |
| Table 26: LR2 - Leverage ratio common disclosure | |
| Regulatory leverage ratio exposures at 31 December 2018 (€000s) | |
| On-balance sheet exposures (excluding derivatives and SFTs) | |
| On-balance sheet items (excluding derivatives and SFTs, but including collateral) | 19,708 |
| Asset amounts deducted in determining Tier 1 capital | _ |
| Total on-balance sheet exposures (excluding derivatives and SFTs) | 19,708 |
| Derivative exposures | |
| Replacement cost associated with derivatives transactions | _ |
| Add-on amounts for PFE associated with derivatives transactions | _ |
| Exposure determined under Original Exposure Method | _ |
| Total derivative exposures | _ |
| Securities financing transaction exposures | |
| SFT exposure according to Article 220 of CRR | |
| • | _ |
| SFT exposure according to Article 222 of CRR Total securities financing transaction exposures | _ |
| | |
| Off-balance sheet exposures | |
| Off-balance sheet exposures at gross notional amount | _ |
| Adjustments for conversion to credit equivalent amounts | _ |
| Total off-balance sheet exposures | _ |
| | |



| Regulatory leverage ratio exposures at 31 December 2018 (€000s) | | |
|---|--------|--|
| Capital and total exposures | | |
| Tier 1 capital | 19,671 | |
| Exposures of financial sector entities according to Article 429(4) 2nd of CRR | _ | |
| | | |

Leverage ratios

| Total exposures | 19,708 |
|--|-----------------|
| End of quarter leverage ratio | 99.8% |
| Leverage ratio (avg. of the monthly leverage ratios over the quarter) | 99.8% |
| | |
| Choice on transitional arrangements and amount of derecognised fiduciary items | |
| Choice on transitional arrangements for the definition of the capital measure | Fully phased-in |
| Amount of derecognised fiduciary items in accordance with Article 429(11) of CRR | _ |




Table 27: LR3 - Composition of on-balance sheet exposures

This table shows the composition of on-balance sheet exposures excluding derivatives, SFTs and exempted exposures at 31 December 2018.

| CRR leverage ratio exposures (€000s) | |
|---|--------|
| Total on-balance sheet exposures (excluding derivatives, SFTs, and exempted exposures), of which: | 19,708 |
| Trading book exposures | _ |
| Banking book exposures, of which: | 19,708 |
| Covered bonds | _ |
| Exposures treated as sovereigns Exposures to regional governments, MDB, international organisations and PSE NOT treated | _ |
| as sovereigns | _ |
| Institutions | 19,708 |
| Secured by mortgages of immovable properties | _ |
| Retail exposures | _ |
| Corporate | _ |
| Exposures in default | _ |
| Other exposures | |



Human resources





15 Article 450 CRR - Remuneration policy

15.1 Governance

The governance of remuneration matters for BNY Mellon and its group entities, including BNY Mellon Markets Europe Limited, is overseen by four committees, each with separate responsibilities in respect of remuneration as summarised below:

Human Resources and Compensation Committee of BNY Mellon ('HRCC') is responsible for overseeing BNY Mellon's employee compensation and benefits policies and programmes globally. It reviews and is responsible for the compensation plans, policies and programs in which the senior officers participate and has general oversight for the other incentive, retirement, welfare and equity arrangements for all employees globally. The members of the HRCC are non-executive members of BNY Mellon's Board, acting on behalf of the BNY Mellon Board.

Compensation Oversight Committee of BNY Mellon ('COC') is responsible for ensuring compensation plans are based on sound risk management, it provides governance and risk oversight and advises the "HRCC on any compensation risk issues. The members of the COC are senior members of BNY Mellon management, including the Chief Human Resources Officer, the Chief Risk Officer, the Chief Financial Officer ('CFO') and the Head of Compensation & Benefits. The Chief Executive Officer ('CEO') is responsible



Human resources Pillar 3 Disclosure 2018 · 47

for the funding and design of incentive plans. All new material incentive plans, material changes to existing incentive/sales plans and funding accrual decisions are subject to the review and approval of the CEO and CFO prior to the oversight by the HRCC

EMEA Remuneration Governance Committee ('ERGC') is a regional governance committee that was established to ensure alignment of remuneration arrangements operated within BNY Mellon EMEA with local laws and regulations impacting on remuneration. The ERGC is responsible for ensuring that local BNY Mellon EMEA offices implement processes and practices that are consistent with the requirements of local regulators and also have oversight of the functioning and decisions taken by the Remuneration Committees of subsidiaries of BNY Mellon (excluding Investment Management), which are incorporated within the EMEA region, with the exclusion of oversight over individual award decisions.

Incentive Compensation Review Committee ('ICRC') is the coordinating body of senior executives responsible for the oversight of the process of evaluating and recommending compensation reductions for all employees. These decisions are based on feedback regarding risk, compliance, audit and legal outcomes as well as situations of an employee engaged in fraud or who has directly or indirectly, contributed to a financial restatement or other irregularity. The ICRC is a management-level committee that reports its recommendations to the HRCC. Ex-ante adjustments are recommended by the employee's management for review and approval by the committee and ex post adjustments are formulated by the committee. The Chief Human Resources Officer chairs the committee supported by the Global Head of Compensation and Benefits. Voting members include the Chief Executive Officer, Chief Risk Officer, Chief Compliance Officer, Chief Auditor, Chief Financial Officer and General Counsel.

15.2 Aligning pay with performance

BNY Mellon's compensation philosophy is to offer a total compensation opportunity that supports our values, client focus, integrity, teamwork and excellence, which pays for performance, both at the individual and corporate level. Individual and team contributions are valued and rewarded based on how both contribute to business results. In support of this philosophy, variable compensation is used as a means of recognising performance.

Through the compensation philosophy and principles, the interests of employees and shareholders are aligned by encouraging actions that contribute to superior financial performance and long-term shareholder value, by rewarding success and by ensuring that incentive compensation arrangements do not encourage employees to take unnecessary and excessive risks that threaten the value of BNY Mellon or benefit individual employees at the expense of shareholders or other stakeholders. The compensation structure is comprised of an appropriate mix of fixed and variable compensation that is paid over time. The aim is to ensure that both fixed and variable compensation are consistent with business and market practice, fixed compensation is sufficient to provide for a fully flexible variable compensation program, and variable compensation is in the form of annual and/or long-term incentives, and, where appropriate, granted over equity to align employee remuneration with that of shareholder growth.

15.3 Fixed remuneration

Fixed remuneration is composed of (i) salary and (ii) any additional non-performance related amounts paid as a result of contractual obligations or applicable law, or as a result of market practice, including role-based allowances.

The fixed remuneration of an employee is determined by the job performed, its level of complexity and responsibility, and the remuneration paid in the market for that type of job. It is set, for all staff, at a rate to be at all times sufficient to provide for full flexibility with regards to any variable remuneration element, including zero variable remuneration.



Employees who are directors of one or more BNY Mellon group entities are not remunerated separately in their capacity as a director of those entities. Independent directors of BNY Mellon only receive fixed remuneration, as disclosed in the annual Proxy Statement to shareholders.

15.4 Ratio between fixed and variable pay

The shareholder of BNY Mellon Markets Europe Limited, The Bank of New York Mellon Corporation, approved an increase in the maximum ratio of variable to fixed pay from 100% to 200%. This increase was confirmed by the HRCC on 27 January 2014 on the grounds that the increased ratio would not affect the Company's ability to maintain a sound capital base, and allows for appropriate incentivisation and reward in accordance with our Pay for Performance philosophy.

15.5 Variable compensation funding and risk adjustment

Employees of BNY Mellon MEL are eligible to be awarded variable compensation but have no entitlement to such awards which are discretionary in nature.

In general, the incentive pools for the business lines are based on the profitability of each business line, with the potential for adjustment by the COC on the basis of a number of factors, including risk management.

Typically, the line of business incentive plans are determined primarily based on pre-tax income, which is a profit rather than revenue based measure. The plans are subject to discretionary adjustment by the business head, COC and HRCC based on factors in assessing the earnings including (but not limited to) significant non-recurring activity, market conditions, interest and currency rates.

The incentive pools for the business partner groups are based on a management approved fixed pool, adjusted for a number of factors, including corporate performance and risk management.

Variable compensation may consist of both cash and equity and both upfront and deferred components and is determined by the functional hierarchy of the business or business partner service to which the individual staff member belongs, and in accordance with the terms and conditions of the incentive compensation plan that is applicable for the business or business partner service.

Variable compensation is determined by the business performance as outlined above and an individual's performance as measured against feedback on the following aspects:

- · Corporate goals
- Individual results-based performance
- Individual behaviours (including alignment to BNY Mellon's global competencies and values; adherence to risk, compliance and ethical obligations/competencies; and goals related to diversity and inclusion)

To ensure effective risk adjustment, BNY Mellon requires employees who receive variable remuneration awards (both upfront and deferred) to agree to forfeiture and clawback of such awards in the event of fraud, misconduct or actions contributing to the detriment of business interests, including competing with the business and soliciting employees or clients.

15.6 Deferral policy and vesting criteria

Corporate Policy (General): Awards are delivered to employees entirely in cash (payable shortly after the date of award), except where the employee's total incentive award exceeds a particular threshold (or where they are of a particular level of role. (This is set out in the table below). In this case, a portion of the annual



incentive award is deferred over a period of at least four years - this portion vests in equal portions on the first, second, third and fourth anniversary of the date of award (subject to the employee remaining in employment on each of these dates).

| Total incentive award (US\$000s) | | | | | |
|----------------------------------|-------|---------------|----------------|----------------|----------|
| Level | <50.0 | 50.0 to 149.9 | 150.0 to 249.9 | 250.0 to 499.9 | >= 500.0 |
| J, K and L | _ | 15.0% | 20.0% | 25.0% | 30.0% |
| М | _ | 25.0% | 30.0% | 35.0% | 40.0% |
| S | _ | 32.5% | 40.0% | 45.0% | 50.0% |

15.7 Variable remuneration of control function staff

The variable compensation awarded to control function staff (e.g. audit, compliance and risk) is dependent on performance that is assessed according to the achievement of objectives specific to their functional role that is independent of the activities they oversee. Remuneration is benchmarked against the market level and funded independently of individual business line results and adjusted based on BNY Mellon's overall annual financial performance.

15.8 Quantitative disclosures

Details of the aggregate remuneration of Material Risk Takers for BNY Mellon MEL for the year ending 31 December 2018 cannot be disclosed on the grounds of data confidentiality.



Appendices

Appendix 1 - Other risks

Liquidity risk

Liquidity risk is the risk that the Company is unable to meet its payment obligations associated with its financial liabilities when they fall due.

BNY Mellon MEL has a low appetite for Liquidity Risk. BNY Mellon MELs liquidity is comprised of ordinary share capital and retained income. This is held in the form of cash placed on deposit with The Bank of New York Mellon SA/NV, Dublin Branch and other Third Party Banks and is repayable on demand. The Company does not maintain a trading book or have any other on or off-balance sheet obligations that require funding. BNY Mellon MEL's approach to liquidity management is to ensure that that sources of liquidity are sufficient to meet its working capital needs of the Company across all time horizons on an ongoing basis.

Strategic risk

Strategic risk is defined as the risk arising from adverse business decisions, poor implementation of business decisions, or lack of responsiveness to changes in the financial industry and operating environment. Strategic and/or Business risks may also arise from the acceptance of new businesses, the introduction or modification of products, strategic finance and risk management decisions, business process changes, complex transactions, acquisitions / divestitures / joint ventures and major capital expenditures / investments.

The Company seeks to minimise this risk by having a thorough understanding of the markets in which it participates, that a process of continuous improvement approach is followed and that programs exist and direct investments are made that encourage and create innovative outcomes.



Appendix 2 - Glossary of terms

The following terms may be used in this document:

| Acronym | Description | Acrony | m Description |
|--------------|---|--------|---|
| ABS | Asset-Backed Securities | CEO | Chief Executive Officer |
| ACPR | Autorite de Controle Prudentiel et | CEF | Critical Economic Function |
| | de Resolution | CET1 | Common Equity Tier 1 |
| AFR | Available Financial Resources | CGB | CASS Governance Body |
| AIF | Alternative Investment Fund | CIS | Collective Investment Scheme |
| ALCO | Asset and Liability Committee | COC | Compensation Oversight Committee |
| AML | Anti-Money Laundering | COOC | CASS Operational Oversight |
| AS | Asset Servicing | | Committee |
| AT1 | Additional Tier 1 | COREP | Common Reporting |
| AUC | Assets Under Custody | CQS | Credit Quality Steps |
| BAC | Business Acceptance Committee | CRD | Capital Requirements Directive |
| BAU | Business as usual | CRM | Credit Risk Mitigation |
| BaFin | Federal Financial Supervisory | CROC | Credit Risk Oversight Committee |
| | Authority / Bundesanstalt fur Finanzdienstleistungsaufsicht | CRR | Capital Requirements Regulation |
| BDAS | Broker-Dealer and Advisory | CSD | Client Service Delivery |
| - | Services | CSRSFI | Committee for Systemic Risks and System-relevant Financial Institutions |
| BDF BEMCO | Banque De France | CSSF | Commission de Surveillance du |
| BI | Belgium Management Council Banca D'Italia | | Secteur Financier |
| | The Bank of New York Mellon | CSTC | Capital and Stress Testing Committee |
| BNY Mellon | Corporation | CT | Corporate Trust |
| BNY Mellon | The Bank of New York Mellon | CTS | Client Technology Solutions |
| SA/NV | SA/NV | DB | Deutsche Bank |
| BNY Mellon | BNY Mellon Trust & Depositary | DNB | De Nederlandsche Bank |
| TDUKL | (UK) Limited | DVP | Delivery versus Payment |
| BNYIFC | BNY International Financing Corporation | EAD | Exposure at default |
| BNY Mellon | BNY Mellon Service | EC | European Commission |
| KG | Kapitalanlage-Gesellschaft mbH | ECL | Expected Credit Losses |
| BRC | Business Risk Committee | ECAP | Economic Capital |
| CASS | Client Asset Sourcebook Rules | ECB | European Central Bank |
| CBI | Central Bank of Ireland | ECM | Embedded Control Management |
| CCF | Credit Conversion Factor | EEC | EMEA Executive Committee |



| Acrony | m Description | Acrony | m Description |
|--------|--|----------|--|
| EHQLA | Extremely High Quality Liquid Assets | IRRBB | Interest Rate Risk on Banking Book |
| EMEA | Europe, Middle East and Africa | IMMS | International Money Management |
| ERGC | EMEA Remuneration Governance | | System |
| | Committee | ISDA | International Swaps and Derivatives Association |
| ESRMC | EMEA Senior Risk Management Committee | ISM | Investment Services and Markets |
| EU | European Union | IT | Information Technology |
| EUR | Euro | KRI | Key Risk Indicator |
| EWI | Early Warning Indicators | KYC | Know your customer |
| ExCo | Executive Committee | LCR | Liquidity Coverage Ratio |
| FCA | Financial Conduct Authority | LERO | Legal Entity Risk Officer |
| FMUs | Financial market utilities | LOB | Line of Business |
| FRS | Financial Reporting Standard | LOD | Line of Defense |
| FSMA | Financial Services and Markets Authority | MiFID II | Markets in Financial Instruments Directive II |
| FX | Foreign Exchange | MNA | Master Netting Agreements |
| G-SIFI | Global Systemically Important | MRMG | Model Risk Management Group |
| | Financial Institution | MRT | Material Risk Taker |
| GCA | Global Custody Agreement | MTF | Multilateral Trading Facility |
| GSP | Global Securities Processing | NAV | Net Asset Value |
| HLA | High-level Assessment | NBB | National Bank of Belgium |
| HQLA | High Quality Liquid Assets | NoCo | Nomination Committee |
| HRCC | Human Resources Compensation Committee | NSFR | Net Stable Funding Ratio |
| IAS | International Accounting Standards | O-SII | Other systemically important institution |
| IASB | International Accounting Standards | OCI | Other Comprehensive Income |
| 102 | Board | OEICs | Open-ended Investment Companies |
| ICA | Internal Capital Assessment | ORMF | Operational Risk Management |
| ICAAP | Internal Capital Adequacy Assessment Process | ORSA | Framework Operational Risk Scenario Analysis |
| ICRC | Incentive Compensation Review | P/L | Profit and Loss |
| | Committee | PFE | Potential Future Exposure |
| IFRS | International Financial Reporting Standards | PRA | Prudential Regulatory Authority |
| ILAAP | Internal Liquidity Adequacy | RCoB | Risk Committee of the Board |
| | Assessment Process | RCSA | Risk and Control Self-Assessment |
| ILG | Individual Liquidity Guidance | RM | Risk Manager |



| Acronyr | m Description | Acronyr | n Description |
|---------|---|---------|---|
| RMC | Risk Management Committee/Council | SRO | Senior Risk Officer |
| RMP | Risk Management Platform | T&D | Trust & Depositary |
| RRP | Recovery and Resolution Planning | T1 / T2 | Tier 1 / Tier 2 |
| RW | Risk-weight | TCR | Total Capital Requirements |
| RWA | Risk Weighted Assets | TIRC | Technology and Information Risk |
| SA | Standardised Approach | | Council |
| SFT | Security Financing Transaction | TLAC | Total Loss-Absorbing Capacity |
| SLD | Service Level Description | UCITS | Undertakings for Collective Investment in Transferable Securities |
| SREP | Supervisory review and evaluation process | VaR | Value-at-Risk |

The following terms may be used in this document:

Ad valorem: Method for charging fees according to the value of goods and services, instead of by a fixed rate, or by weight or quantity. Latin for, [according] to the value

Basel III: The capital reforms and introduction of a global liquidity standard proposed by the Basel Committee on Banking Supervision ('BCBS') in 2010

BIPRU: Prudential sourcebook for banks, building societies and investment firms

Brexit: The United Kingdom's referendum decision to leave the EU

CRD IV: On 27 June 2013, the European Commission published, through the Official Journal of the European Union, its legislation for a Capital Requirements Directive ('CRD') and Capital Requirements Regulation ('CRR'), which together form the CRD IV package. Amendments published on 30 November 2013 were made to the Regulation. The package implements the Basel III reforms in addition to the inclusion of new proposals on sanctions for non-compliance with prudential rules, corporate governance and remuneration. CRD IV rules apply from 1 January 2014 onwards, with certain requirements set to be phased in

Capital Requirements Directive ('CRD'): A capital adequacy legislative package issued by the European Commission and adopted by EU member states

Capital Requirements Regulation ('CRR'): Regulation that is directly applicable to anyone in the European Union and is not transposed into national law

Common Equity Tier 1 capital: The highest quality form of regulatory capital under Basel III comprising common shares issued and related share premium, retained earnings and other reserves excluding the cash flow hedging reserve, less specified regulatory adjustments

Core Tier 1 capital: Called-up share capital and eligible reserves plus equity non-controlling interests, less intangible assets and other regulatory deductions

Credit risk mitigation ('CRM'): A technique to reduce the credit risk associated with an exposure by application of credit risk mitigants such as collateral, guarantees and credit protection

Derivatives: A derivative is a financial instrument that derives its value from one or more underlying assets, for example bonds or currencies

Exposure: A claim, contingent claim or position which carries a risk of financial loss

Exposure at default ('EAD'): The amount expected to be outstanding, after any credit risk mitigation, if and when a counterparty defaults. EAD reflects drawn balances as well as allowance for undrawn amounts of commitments and contingent exposures over a one-year time horizon



Financial Conduct Authority ('FCA'): The Financial Conduct Authority regulates the conduct of financial firms and, for certain firms, prudential standards in the UK. It has a strategic objective to ensure that the relevant markets function well

High-level Assessment ('HLA'): An assessment of the quality of controls in place to mitigate risk and residual risk. Residual risk is assessed as high, moderate to high, moderate, moderate to low and low with direction anticipated

Institutions: Under the Standardised Approach, institutions are classified as credit institutions or investment firms

Internal Capital Adequacy Assessment Process ('ICAAP'): The group's own assessment of the levels of capital that it needs to hold through an examination of its risk profile from regulatory and economic capital viewpoints

ISDA Master Agreement: A document that outlines the terms applied to a derivatives transaction between two parties. Once the two parties have agreed to the standard terms, they do not have to renegotiate each time a new transaction is entered into

Key Risk Indicator ('KRI'): Key Risk Indicators are used by business lines to evaluate control effectiveness and residual risk within a business process

Master Netting Agreement: An agreement between two counterparties that have multiple contracts with each other that provides for the net settlement of all contracts through a single payment in the event of default or termination of any one contract

Pillar 3: The part of Basel III that sets out information banks must disclose about their risks, the amount of capital required to absorb them and their approach to risk management. The aim is to encourage market discipline and improve the information made available to the market

Prudential Regulation Authority ('PRA'): The statutory body responsible for the prudential supervision of banks, building societies, credit unions, insurers and major investment firms in the UK. The PRA is a subsidiary of the Bank of England

Residual maturity: The period outstanding from the reporting date to the maturity or end date of an exposure

Risk appetite: A definition of the types and quantum of risks to which the firm wishes to be exposed

Risk and Control Self-Assessment ('RCSA'): Risk and Control Self-Assessment is used by business lines to identify risks associated with their key business processes and to complete a detailed assessment of the risk and associated controls

Risk Governance Framework: The risk governance framework has been developed in conjunction with BNY Mellon requirements. Key elements of the framework are:

- Formal governance committees, with mandates and defined attendees
- Clearly defined escalation processes, both informally (management lines) and formally (governance committees, board, etc.)
- A clear business as usual process for identification, management and control of risks
- · Regular reporting of risk issues

Risk Management Committee ('RMC'): A committee which meets monthly to provide governance on risk related items arising from the business of the group

Risk-weighted Assets ('RWA'): Assets that are adjusted for their associated risks using weightings established in accordance with CRD IV requirements

Standardised Approach ('SA'): Method used to calculate credit risk capital requirements using the Basel III, CRD IV, CRR model supplied by the BCBS. The SA model uses external credit assessment institution ratings and supervisory risk weights supplied by external credit assessment agencies

Tier 2 capital: A component of regulatory capital under Basel III, mainly comprising qualifying subordinated loan capital, related non-controlling interests and eligible collective impairment allowances

Value-at-Risk ('VaR'): A measure of the potential loss at a specified confidence level from adverse market movements in an ordinary market environment



Appendix 3 - CRD IV reference

| CRR ref. | Requirement summary | Compliance ref. | Page ref. |
|----------------|--|---|-----------|
| Scope of disci | losure requirements | | |
| 431 (1) | Institutions shall publish Pillar 3 disclosures | BNY Mellon publishes Pillar 3 disclosures | N/A |
| 431 (2) | Firms with permission to use specific operational risk methodologies must disclose operational risk information | N/A | N/A |
| 431 (3) | Institutions shall adopt a formal policy to comply with the disclosure requirements | BNY Mellon has a dedicated Pillar 3 policy | N/A |
| 431 (4) | Explanation of ratings decision upon request | N/A | N/A |
| Non-material, | proprietary or confidential information | | |
| 432 (1) | Institutions may omit disclosures if the information is not regarded as material (except Articles 435(2) (c), 437 and 450) | Refer to Pillar 3 policy | N/A |
| 432 (2) | Institutions may omit information that is proprietary or confidential if certain conditions are respected | Refer to Pillar 3 policy | N/A |
| 432 (3) | Where 432 (1) and (2) apply this must be stated in the disclosures, and more general information must be disclosed | N/A | N/A |
| 432 (4) | Paragraphs 1, 2 & 3 are without prejudice to the scope of the liability for failure to disclose material information | N/A | N/A |
| Frequency of | disclosure | | |
| 433 | Institutions shall publish the disclosures required at least on an annual basis, in conjunction with the date of the publication of the financial statements | Refer to Pillar 3 policy | N/A |
| Means of disc | losure | | |
| 434 (1) | Institutions may determine the appropriate medium, location and means of verification to comply effectively | Single Pillar 3 disclosure | N/A |
| 434 (2) | Disclosures made under other requirements (e.g. accounting) can be used to satisfy Pillar 3 if appropriate | Any cross-references to accounting or other disclosures are clearly signposted in this document | N/A |
| Risk manager | ment objectives and policies | | |
| 435 (1) | Institutions shall disclose their risk management objectives and policies | Section 4 Article 435 CRR - Risk management objectives and policies | 22 |
| 435 (1) (a) | Strategies and processes to manage those risks | Section 4 Article 435 CRR - Risk management objectives and policies | 22 |
| 435 (1) (b) | Structure and organisation of the risk management function | Section 4.2 Risk governance | 23 |
| 435 (1) (c) | Scope and nature of risk reporting and measurement systems | Section 4 Article 435 CRR - Risk management objectives and policies | 22 |
| 435 (1) (d) | Policies for hedging and mitigating risk | Section 4 Article 435 CRR - Risk management objectives and policies | 22 |



| 435 (1) (e) | Approved declaration on the adequacy of risk management arrangements | Section 4 Article 435 CRR - Risk management objectives and policies | 22 |
|--|--|---|-----|
| 435 (1) (f) | Approved risk statement describing the overall risk profile associated with business strategy | Section 4 Article 435 CRR - Risk management objectives and policies | 22 |
| 435 (2) (a) | Number of directorships held by directors | Section 4.1 Board of Directors | 23 |
| 435 (2) (b) | Recruitment policy of Board members, their experience and expertise | Section 4.1 Board of Directors | 23 |
| 435 (2) (c) | Policy on diversity of Board membership and results against targets | Section 4.1 Board of Directors | 23 |
| 435 (2) (d) | Disclosure of whether a dedicated risk committee is in place, and number of meetings in the year | Section 4.2 Risk governance | 23 |
| 435 (2) (e) | Description of information flow on risk to Board | Section 4.2 Risk governance | 23 |
| Scope of applica | ation | | |
| 436 (a) | The name of the institution to which the requirements of this Regulation apply | Section 1 Article 431 CRR - Scope of disclosure requirements | 6 |
| 436 (b) (i) 436 (b) (ii) 436 (b) (iii) 436 (b) (iv) | Outline the differences in the basis of consolidation for accounting and prudential purposes, with a brief description of the entities therein, explaining whether they are: fully consolidated; proportionally consolidated; deducted from own funds; neither consolidated nor deducted | Section 1 Article 431 CRR - Scope of disclosure requirements | 6 |
| 436 (c) | Current or foreseen material practical or legal impediment to the prompt transfer of own funds or repayment of liabilities among the parent undertaking and its subsidiaries | N/A | N/A |
| 436 (d) | Aggregate amount by which the actual Own Funds are less than required in all subsidiaries not included in the consolidation, and the name or names of such subsidiaries | N/A - Entities outside the scope of consolidation are appropriately capitalised | N/A |
| 436 (e) | If applicable, the circumstance of making use of the provisions laid down in Articles 7 & 9 | N/A | N/A |
| Own funds | | | |
| 437 (1) | Requirements regarding capital resources table | Section 2 Article 437 CRR - Own Funds | 12 |
| 437 (1) (a) | Full reconciliation of Common Equity Tier 1 (CET1) items | Table 2: CC2 Reconciliation of regulatory capital | 13 |
| 437 (1) (b) | Description of the main features of the CET1 and Additional Tier 1 and Tier 2 instruments | Table 7: CCA Main features of regulatory capital instruments | 18 |
| 437 (1) (c) | Full terms and conditions of all CET1, Additional Tier 1 and Tier 2 instruments | N/A | N/A |
| 437 (1) (d) (i) 437 (1) (d) (ii) | Each prudent filter applied Each deduction made Items not deducted | Table 3: EU LI1 Differences in accounting and regulatory scopes | 15 |
| 437 (1) (d) (iii) | Description of all restrictions applied to the | N/A - no restrictions apply | N/A |
| 437 (1) (d) (iii) 437 (1) (e) | calculation of Own Funds | | |
| | | N/A - Capital ratios calculated on basis stipulated in the Regulations | N/A |



| 438 (a) | Summary of institution's approach to assessing adequacy of capital levels | Section 3 Article 438 CRR - Capital requirements | 20 |
|---|---|--|------------|
| 438 (b) | Result of ICAAP on demand from authorities | N/A | N/A |
| 438 (c) | Capital requirement amounts for credit risk for each Standardised Approach exposure class | Table 8: EU OV1 Overview of RWAs | 21 |
| 438 (d) 438 (d) (i) 438 (d) (ii) 438 (d) (iii) 438 (d) (iv) | Capital requirements amounts for credit risk for each Internal Ratings Based Approach exposure class | N/A - internal ratings based approach is not used | N/A |
| 438 (e) | Own funds requirements for market risk or settlement risk, or large exposures where they exceed limits | N/A | N/A |
| 438 (f) | Own funds amounts for operational risk, separately for the basic indicator approach, the standardised approach, and the advanced measurement approaches as applicable | Table 8: EU OV1 Overview of RWAs and Section 10 Article 446 CRR - Operational risk | 21 & 40 |
| 438 (endnote) | Requirement to disclose specialised lending exposures and equity exposures in the banking book falling under the simple risk-weight approach | N/A | N/A |
| Exposure to cou | unterparty credit risk (CCR) | | |
| 439 (a) | Description of process to assign internal capital and credit limits to CCR exposures | Section 8 Article 439 CRR - Exposure to counterparty credit risk | 37 |
| 439 (b) | Discussion of process to secure collateral and establishing reserves | Section 8 Article 439 CRR - Exposure to counterparty credit risk | 37 |
| 439 (c) | Discussion of management of wrong-way exposures | Section 8 Article 439 CRR - Exposure to counterparty credit risk | 37 |
| 439 (d) | Disclosure of collateral to be provided (outflows) in the event of a ratings downgrade | N/A - a credit ratings downgrade is managed at BNY Mellon Corp level | N/A |
| 439 (e) | Derivation of net derivative credit exposure | Section 8 Article 439 CRR - Exposure to counterparty credit risk | 37 |
| 439 (f) | Exposure values for mark-to-market, original exposure, standardised and internal model methods | Section 8 Article 439 CRR - Exposure to counterparty credit risk | 37 |
| 439 (g) | Notional value of credit derivative hedges and current credit exposure by type of exposure | N/A - BNY Mellon does not have credit derivative transactions | N/A |
| 439 (h) | Notional amounts of credit derivative transactions for own credit, intermediation, bought and sold, by product type | N/A - BNY Mellon does not have credit derivative transactions | N/A |
| 439 (i) | Estimate of alpha, if applicable | N/A | N/A |
| Capital buffers | | | |
| 440 (1) (a) | Geographical distribution of relevant credit exposures | N/A | N/A |
| 440 (1) (b) | Amount of the institution specific countercyclical capital buffer | N/A | N/A |
| 440 (2) | EBA will issue technical implementation standards related to 440 (1) | N/A | N/A |
| Indicators of glo | bal systemic importance | | |
| 441 (1) | Disclosure of the indicators of global systemic importance | N/A | N/A |
| . , | Importance | | |



| 442 (a) | Disclosure of bank's definitions of past due and impaired | Section 5.6 Analysis of past due and impaired exposures | 31 |
|--|---|---|----|
| 442 (b) | Approaches for calculating credit risk adjustments | Section 5.6 Analysis of past due and impaired exposures | 31 |
| 442 (c) | Disclosure of pre-CRM EAD by exposure class | Table 9: EU CRB-B Total and average net amount of exposures | 30 |
| 442 (d) | Disclosures of pre-CRM EAD by geography and exposure class | Table 10: EU CRB-C Geographical breakdown of exposures | 30 |
| 442 (e) | Disclosures of pre-CRM EAD by industry and exposure class | Table 11: EU CRB-D Concentration of exposures by counterparty types | 31 |
| 442 (f) | Disclosures of pre-CRM EAD by residual maturity and exposure class | Table 12: EU CRB-E Maturity of exposures | 31 |
| 442 (g) 442 (g) (i) 442 (g) (ii) 442 (g) (iii) | Breakdown of impaired, past due, specific and general credit adjustments, and impairment charges for the period, by exposure class or counterparty type | Table 13: EU CR1-A Credit quality of exposures by exposure class and instrument | 31 |
| 442 (h) | Impaired, past due exposures, by geographical area, and amounts of specific and general impairment for each geography | Table 15: EU CR1-C Credit quality of exposures by geography | 32 |
| 442 (i) 442 (i) (i) 442 (i) (ii) 442 (i) (iii) 442 (i) (iv) 442 (i) (v) | Reconciliation of changes in specific and general credit risk adjustments | Section 5.6 Analysis of past due and impaired exposures | 31 |
| 442 endnote | Specific credit risk adjustments recorded to income statement are disclosed separately | Section 5.6 Analysis of past due and impaired exposures | 31 |
| Unencumbered | assets | | |
| 443 | Disclosures on unencumbered assets | Section 9 Article 443 CRR Asset encumbrance | 38 |
| Use of ECAIs | | | |
| 444 (a) | Names of the ECAIs used in the calculation of Standardised Approach RWAs, and reasons for any changes | Section 7 Article 444 CRR External credit rating assessment institutions | 35 |
| 444 (b) | Exposure classes associated with each ECAI | Table 17: Mapping of ECAIs credit assessments to credit quality steps | 35 |
| 444 (c) | Explanation of the process for translating external ratings into credit quality steps | Table 18: Credit quality steps and risk-weights | 35 |
| 444 (d) | Mapping of external rating to credit quality steps | Section 7 Article 444 CRR External credit rating assessment institutions | 35 |
| 444 (e) | Exposure value pre and post-credit risk mitigation, by credit quality step | Tables 17-20: External credit rating assessment institutions (ECAIs) | 35 |
| Exposure to ma | arket risk | | |
| 445 | Disclosure of position risk, large exposures exceeding limits, FX, settlement and commodities risk | Section 11 Article 445 CRR Exposure to market risk | 42 |
| Operational risk | | | |
| 446 | Disclosure of the scope of approaches used to calculate operational risk, discussion of advanced methodology and external factors considered | Section 10 Article 446 CRR Operational risk | 40 |
| Exposure in eq | uities not included in the trading book | | |
| | | | |



| Recorded and fair value, and actual prices of exchange traded equity where it differs from fair value Types, nature and amounts of the relevant classes of equity exposures Realised cumulative gains and losses on sales over the period | N/A: no non-trading book exposure in equities N/A: no non-trading book exposure in equities N/A: no non-trading book exposure | N/A N/A |
|---|--|---|
| classes of equity exposures Realised cumulative gains and losses on sales over the period | in equities N/A: no non-trading book exposure | N/A |
| over the period | | |
| Total compaling a series Heart and Letter Control of | in equities | N/A |
| gains/losses, and amounts included within Tier 1 capital | N/A: no non-trading book exposure in equities | N/A |
| terest rate risk on positions not included in the trading | book | |
| Nature of risk and key assumptions in measurement models | Section 10: The Investments Company has no significant Balance Sheet Interest Rate Risk because no maturity mismatch exists between client cash deposits and Bank's cash holdings. In addition, interest rates applicable to clients' cash deposits are market driven | 42 |
| Variation in earnings or economic value, or other measures used by the bank from upward and downward shocks to interest rates, by currency | N/A | N/A |
| ecuritisation positions | | |
| Exposure to securitisations positions | N/A: no non-trading book exposure in equities | N/A |
| disclosures | | |
| Remuneration disclosure regarding remuneration policy and practices | Section 15 Article 450 CRR Remuneration policy | 47 |
| Information concerning the decision-making process used for determining the remuneration policy | Section 15.1 Governance | 47 |
| Information on link between pay and performance | Section 15.2 Aligning pay with performance | 48 |
| Important design characteristics of the remuneration system | Section 15 Article 450 CRR Remuneration policy | 47 |
| Ratios between fixed and variable remuneration | Section 15.4 Ratio between fixed and variable pay | 49 |
| Information on the performance criteria on which the entitlement to shares, options and variable components of remuneration is based | Section 15.6 Deferral policy and vesting criteria | 49 |
| Main parameters and rationale for any variable component scheme and any other non-cash benefits | Section 15.7 Variable remuneration of control function staff | 50 |
| Aggregate quantitative information on remuneration by business area | N/A | N/A |
| | Total unrealised gains/losses, latent revaluation gains/losses, and amounts included within Tier 1 capital Perest rate risk on positions not included in the trading Nature of risk and key assumptions in measurement models Variation in earnings or economic value, or other measures used by the bank from upward and downward shocks to interest rates, by currency curitisation positions Exposure to securitisations positions Exposure to securitisations positions Remuneration disclosure regarding remuneration policy and practices Information concerning the decision-making process used for determining the remuneration policy Information on link between pay and performance Important design characteristics of the remuneration system Ratios between fixed and variable remuneration Information on the performance criteria on which the entitlement to shares, options and variable components of remuneration is based Main parameters and rationale for any variable component scheme and any other non-cash benefits Aggregate quantitative information on | Total unrealised gains/losses, latent revaluation gains/losses, and amounts included within Tier 1 capital erest rate risk on positions not included in the trading book Nature of risk and key assumptions in measurement models Nature of risk and key assumptions in measurement models Nature of risk and key assumptions in measurement models Section 10: The Investments Company has no significant Balance Sheet Interest Rate Risk because no maturity mismatch exists between client cash deposits and Bank's cash holdings. In addition, interest rates applicable to clients' cash deposits are market driven Variation in earnings or economic value, or other measures used by the bank from upward and downward shocks to interest rates, by currency curitisation positions Exposure to securitisations positions N/A: no non-trading book exposure in equities N/A: no non-trading book exposure in equities N/A: no non-trading book exposure in equities Section 15 Article 450 CRR Remuneration policy and practices Information concerning the decision-making process used for determining the remuneration policy Information on link between pay and performance Important design characteristics of the remuneration system Ratios between fixed and variable remuneration Information on the performance criteria on which the entitlement to shares, options and variable components of remuneration is based Main parameters and rationale for any variable components of remuneration is based Main parameters and rationale for any variable components of remuneration is based Main parameters and rationale for any variable components of remuneration is based Aggregate quantitative information on N/A |



| 450 (1) (h) 450 (1) (h) (i) 450 (1) (h) (ii) 450 (1) (h) (iii) 450 (1) (h) (iv) 450 (1) (h) (v) 450 (1) (h) (vi) | | N/A | N/A |
|--|--|---|-----|
| 450 (1) (i) | Number of individuals being remunerated £1 million or more per financial year | N/A | N/A |
| 450 (1) (j) | Total remuneration for each member of the management body upon demand from the Member State or competent authority | N/A | N/A |
| 450 (2) | For institutions that are significant in terms of their size, internal organisation and the nature, scope and the complexity of their activities, the quantitative information above shall be made available to the public at the level of members of the management body of the institution | N/A | N/A |
| Leverage | | | |
| 451 (1) (a) | Leverage ratio | Section 14 Article 451 CRR Leverage | 44 |
| 451 (1) (b) | Breakdown of total exposure measure | Table 26: LR2 Leverage ratio common disclosure | 45 |
| 451 (1) (c) | Derecognised fiduciary items | N/A | N/A |
| 451 (1) (d) | Description of the process used to manage the risk of excessive leverage | N/A | N/A |
| 451 (1) (e) | Description of the factors that had an impact on the leverage ratio | Section 14 Article 451 CRR Leverage | 44 |
| 451 (2) | EBA to publish implementation standards for points above | BNY Mellon follows the implementation standards | N/A |
| Use of the IRE | B approach to credit risk | | |
| 452 | Risk-weighted exposure under the IRB approach | N/A | N/A |
| Use of credit r | isk mitigation techniques | | |
| 453 (a) | Use of on- and off-balance sheet netting | Section 6.1 Netting | 33 |
| 453 (b) | How collateral valuation is managed | Section 6.2 Collateral valuation and management | 33 |
| 453 (c) | Description of types of collateral used | N/A | N/A |
| 453 (d) | Types of guarantor and credit derivative counterparty, and their creditworthiness | N/A - BNY Mellon's EMEA entities do not enter into credit derivative transactions | N/A |
| 453 (e) | Disclosure of market or credit risk concentrations within risk mitigation exposures | Section 6.4 Credit concentration risk | 33 |
| 452 (f) | For exposures under either the Standardised or Foundation IRB approach, disclose the exposure value covered by eligible collateral | N/A | N/A |
| 453 (f) | value develou by eligible collatoral | | |
| 453 (f) 453 (g) | Exposures covered by guarantees or credit derivatives | Table 16: EU CR3 Credit risk mitigation techniques - overview | 33 |
| 453 (g) | Exposures covered by guarantees or credit | | 33 |



| 455 | Institutions calculating their capital requirements using internal market risk models | N/A | N/A |
|------------|---|--|-----|
| Commission | Implementing Regulation (EU) No 1423/2013 | | |
| Article 1 | Specifies uniform templates for the purposes of disclosure | N/A | N/A |
| Article 2 | Full reconciliation of own funds items to audited financial statements | Table 2: CC2 Reconciliation of regulatory capital | 13 |
| Article 3 | Description of the main features of CET1, AT1 and Tier 2 instruments issued (Annex II and III) | Table 7: CCA Main features of regulatory capital instruments | 18 |
| Article 4 | Disclosure of nature and amounts of specific items on own funds (Annex IV and V) | Table 6: TLAC1 Transitional own funds | 17 |
| Article 5 | Disclosure of nature and amounts of specific items on own funds during transitional period (Annex VI and VII) | N/A | N/A |
| Article 6 | Entry into force from 31 March 2014 | N/A | N/A |





BNY MELLON MARKETS EUROPE LIMITED RIVERSIDE II SIR JOHN ROGERSON'S QUAY DUBLIN 2, D02KV60

bnymellon.com